

Regular Meeting of the Board of Directors

9:00 a.m. Wednesday, October 31, 2018

Lowell H. Lebermann, Jr., Board Room 3300 N. IH-35, Suite 300 Austin, Texas 78705

A live video stream of this meeting may be viewed on the internet at www.mobilityauthority.com

AGENDA

No action on the following:

- 1. Welcome and opening remarks by the Chairman and members of the Board of Directors.
- 2. Opportunity for public comment See *Notes* at the end of this agenda.

Consent Agenda

See **Notes** at the end of this agenda.

3. Approve the annual compliance report for submittal to the Texas Department of Transportation as required by 43 Texas Administrative Code §26.65.

Regular Items

Items to discuss, consider, and take appropriate action.

- 4. Dedicating certain bridges on the Manor Expressway (290E) Phase III Project in honor of the service provided by former Mobility Authority Board Member James H. Mills.
- 5. Approve the minutes from the September 26, 2018 Regular Board Meeting.
- 6. Accept the financial statements for September 2018.
- 7. Consider and take action to authorize the Authority's staff and consultants to take such actions as may be necessary to apply for and negotiate the terms of a loan agreement

- with the United States Department of Transportation to refinance certain debt obligations relating to the 290 East Phase III Project.
- 8. Discuss and consider modifying the annual toll rate escalation becoming effective on January 1, 2019.
- 9. Approve a toll rate for the SH 45SW Project.
- 10. Amend Mobility Authority Policy Code Chapter 3, Article 1, Subchapter A, Toll Rates & B, Toll Collections, and Article 2, Operations, to change the escalation methodology for the minimum toll rate on the MoPac Express Lanes; implement the Qualified Veteran's Discount Program, the Habitual Violator Policy and the new Pay By Mail Program adopted by the Board; update provisions related to tag transponder usage to address interoperability; and, prohibit vehicles weighing more than one ton from using the tolled express lanes.
- 11. Award a contract for Professional Engineering Design Services for the 183A Phase III Project.

Briefings and Reports

Items for briefing and discussion only. No action will be taken by the Board.

- 12. Quarterly update on transportation projects under construction:
 - A. MoPac Improvement Project.
 - B. 183 South Project.
 - C. SH 45 SW Project.
- 13. Qualified Veterans Discount Program Update.
- 14. Executive Director Board Report:
 - A. ITS Master Plan and Wrong-Way Driving Detection Pilot Program.
 - B. New employee introduction.
 - C. Project breakout of Tolled and Non-Tolled fact sheet.

Executive Session

Under Chapter 551 of the Texas Government Code, the Board may recess into a closed meeting (an executive session) to deliberate any item on this agenda if the Chairman announces the item will be deliberated in executive session and identifies the section or sections of Chapter 551 that authorize meeting in executive session. A final action, decision, or vote on a matter deliberated in executive session will be made only after the Board reconvenes in an open meeting.

The Board may deliberate the following items in executive session if announced by the Chairman:

- 15. Discuss legal issues related to claims by or against the Mobility Authority; pending or contemplated litigation and any related settlement offers; or other matters as authorized by §551.071 (Consultation with Attorney).
- Discuss legal issues relating to procurement and financing of Mobility Authority transportation projects, as authorized by §551.071 (Consultation with Attorney).
- 17. Discuss personnel matters as authorized by §551.074 (Personnel Matters).

Reconvene in Open Session.

Regular Items

Items to discuss, consider, and take appropriate action.

18. Adjourn Meeting.

Notes

Opportunity for Public Comment. At the beginning and at the end of the meeting, the Board provides a period of up to one hour for public comment on any matter subject to the Mobility Authority's jurisdiction. Each speaker is allowed a maximum of three minutes. A person who wishes to address the Board should sign the speaker registration sheet before the beginning of the public comment period. If a speaker's topic is not listed on this agenda, the Board may not deliberate the speaker's topic or question the speaker during the open comment period, but may direct staff to investigate the matter or propose that an item be placed on a subsequent agenda for deliberation and possible action by the Board. The Board may not deliberate or act on an item that is not listed on this agenda.

Consent Agenda. The Consent Agenda includes routine or recurring items for Board action with a single vote. The Chairman or any Board Member may defer action on a Consent Agenda item for discussion and consideration by the Board with the other Regular Items.

Public Comment on Agenda Items. A member of the public may offer comments on a specific agenda item in open session if he or she signs the speaker registration sheet for that item before the Board takes up consideration of the item. The Chairman may limit the amount of time allowed for each speaker. Public comment unrelated to a specific agenda item must be offered during the open comment period.

Meeting Procedures. The order and numbering of agenda items is for ease of reference only. After the meeting is convened, the Chairman may rearrange the order in which agenda items are considered, and the Board may consider items on the agenda in any order or at any time during the meeting.

Persons with disabilities. If you plan to attend this meeting and may need auxiliary aids or services, such as an interpreter for those who are deaf or hearing impaired, or if you are a reader of large print or Braille, please contact Laura Bohl at (512) 996-9778 at least two days before the meeting so that appropriate arrangements can be made.

Español. Si desea recibir asistencia gratuita para traducir esta información, llame al (512) 996-9778.

Participation by Telephone Conference Call. One or more members of the Board of Directors may participate in this meeting through a telephone conference call, as authorized by Sec. 370.262, Texas Transportation Code (see below). Under that law, each part of the telephone conference call meeting law must be open to the public, shall be audible to the public at the meeting location, and will be tape-recorded. On conclusion of the meeting, the tape recording of the meeting will be made available to the public.

Sec. 370.262. MEETINGS BY TELEPHONE CONFERENCE CALL.

(a) Chapter 551, Government Code, does not prohibit any open or closed meeting of the board, a committee of the board, or the staff, or any combination of the board or staff, from being held by telephone conference call. The board may hold an open or closed meeting by

Mobility Authority Board Meeting Agenda Wednesday, October 31, 2018

telephone conference call subject to the requirements of Sections 551.125(c)-(f), Government Code, but is not subject to the requirements of Subsection (b) of that section.

- (b) A telephone conference call meeting is subject to the notice requirements applicable to other meetings.
- (c) Notice of a telephone conference call meeting that by law must be open to the public must specify the location of the meeting. The location must be a conference room of the authority or other facility in a county of the authority that is accessible to the public.
- (d) Each part of the telephone conference call meeting that by law must be open to the public shall be audible to the public at the location specified in the notice and shall be tape-recorded or documented by written minutes. On conclusion of the meeting, the tape recording or the written minutes of the meeting shall be made available to the public.

Sec. 551.125. OTHER GOVERNMENTAL BODY. (a) Except as otherwise provided by this subchapter, this chapter does not prohibit a governmental body from holding an open or closed meeting by telephone conference call.

- (b) A meeting held by telephone conference call may be held only if:
- (1) an emergency or public necessity exists within the meaning of Section 551.045 of this chapter; and
- (2) the convening at one location of a quorum of the governmental body is difficult or impossible; or
- (3) the meeting is held by an advisory board.
- (c) The telephone conference call meeting is subject to the notice requirements applicable to other meetings.
- (d) The notice of the telephone conference call meeting must specify as the location of the meeting the location where meetings of the governmental body are usually held.
- (e) Each part of the telephone conference call meeting that is required to be open to the public shall be audible to the public at the location specified in the notice of the meeting as the location of the meeting and shall be tape-recorded. The tape recording shall be made available to the public.
- (f) The location designated in the notice as the location of the meeting shall provide two-way communication during the entire telephone conference call meeting and the identification of each party to the telephone conference shall be clearly stated prior to speaking.

Español. Si desea recibir asistencia gratuita para traducir esta información, llame al (512) 996-9778.



Welcome and opening remarks by the Chairman and members of the Board of Directors

Welcome, Opening Remarks and Board Member Comments

Board Action Required: No



Open Comment Period for Public Comment & Public Comment on Agenda Items

Open Comment Period for Public Comment - At the beginning of the meeting, the Board provides a period of up to one hour for public comment on any matter subject to CTRMA's jurisdiction. Each speaker is allowed a maximum of three minutes. A person who wishes to address the Board should sign the speaker registration sheet before the beginning of the open comment period. If the speaker's topic is not listed on this agenda, the Board may not deliberate the topic or question the speaker during the open comment period, but may direct staff to investigate the subject further or propose that an item be placed on a subsequent agenda for deliberation and possible action by the Board. The Board may not act on an item that is not listed on this agenda.

<u>Public Comment on Agenda Items</u> - A member of the public may offer comments on a specific agenda item in open session if he or she signs the speaker registration sheet for that item before the Board's consideration of the item. The Chairman may limit the amount of time allowed for each speaker. Public comment unrelated to a specific agenda item must be offered during the open comment period.

Board Action: None.



Approve the annual compliance report for submittal to the Texas Department of Transportation as required by 43 Texas Administrative Code §26.65

Strategic Plan Relevance: Regional Mobility

Department: Executive

Contact: Bill Chapman, Chief Financial Officer

Associated Costs: N/A

Funding Source: N/A

Action Requested: Consider and act on draft resolution

Summary:

Pursuant to 43 Texas Administrative Code §26.65, the Mobility Authority is required to submit a report to TxDOT confirming that the Mobility Authority has complied with all the responsibilities it is required to perform under Texas Administrative Code, Title 43, Chapter 26, Subchapter G. The compliance report must be in the form prescribed by TxDOT, approved by official action of the Board of Directors, and certified as correct by the Executive Director.

The attached resolution provides the required Board approval for the compliance report.

Backup Provided: Draft Resolution

Compliance Report

GENERAL MEETING OF THE BOARD OF DIRECTORS OF THE CENTRAL TEXAS REGIONAL MOBILITY AUTHORITY

RESOLUTION NO. 18-0XX

APPROVING THE ANNUAL COMPLIANCE REPORT REQUIRED BY 43 TEX. ADMIN. CODE § 26.65.

WHEREAS, the Texas Transportation Commission has adopted rules codified at Title 43, Chapter 26, Subchapter G of the Texas Administrative Code (TAC) that require regional mobility authorities to file certain reports and conduct certain audits, as specified therein; and

WHEREAS, pursuant to 43 TAC § 26.65(a), the Central Texas Regional Mobility Authority (Mobility Authority) is required to file a report with the Texas Department of Transportation (TxDOT) confirming that the Mobility Authority has complied with all the duties it is required to perform under Title 43, Chapter 26, Subchapter G of the Texas Administrative Code; and

WHEREAS, the Executive Director has prepared a compliance report containing the information in the form required by 43 TAC § 26.65(a) which is attached hereto as Exhibit A; and

WHEREAS, the compliance report must be approved by the Board prior to submission to TxDOT; and

WHEREAS, the Executive Director certifies to the Board that the information contained in the compliance report attached hereto as <u>Exhibit A</u> is true and correct.

NOW THEREFORE, BE IT RESOLVED, that the Board hereby approves the compliance report in the form attached hereto as Exhibit A; and

BE IT FURTHER RESOLVED, that the Board directs the Executive Director to perform all actions necessary to submit the compliance report to the Texas Department of Transportation in accordance with 43 TAC § 26.65(a).

Adopted by the Board of Directors of the Central Texas Regional Mobility Authority on the 31st day of October 2018.

Submitted and reviewed by:	Approved:
Geoffrey Petrov, General Counsel	Ray A. Wilkerson Chairman, Board of Directors

Exhibit A

Central Texas Regional Mobility Authority Compliance Report

Texas Administrative Code Title 43, Part I, Chapter 26, Subchapter G §26.65(a) Annual Reports to the Commission

Compliance Statement	Certification
The Mobility Authority submits copies of the annual operating and capital budget adopted for the Fiscal Year 2019 beginning July 1, 2018, to Travis County and Williamson County.	The Board of Directors approved the FY 2019 Budget by Resolution No. 18-021 enacted on June 27, 2018.
notices are required to be disclosed; not applicable. The Mobility Authority did not hold any "surplus revenue" in FY 2018, as that term is defined by	
Included as part of the FY 2018 annual audit. See certification below.	Included as part of the FY 2018 annual audit. See certification below.
The Adeletic Authority and all	The FV 2010 and a little
an unqualified opinion for FY 2018 from an independent certified public accountant.	The FY 2018 annual audit was accepted by the Board of Directors (acting through its Audit Committee) by resolution 18-045 enacted September 26, 2018.
The Mobility Authority submitted copies of the FY 2018 annual audit to Travis County and Williamson County.	The Mobility Authority provided to Travis County and Williamson County a copy of the FY 2018 audit accepted by resolution September 28, 2018.
Work papers and reports are and will be retained for a minimum of four years.	
The Mobility Authority promptly provides reports and information regarding its activities when requested by Travis County or Williamson County. There is no city that is a part of the Central Texas Regional Mobility Authority.	
	The Mobility Authority submits copies of the annual operating and capital budget adopted for the Fiscal Year 2019 beginning July 1, 2018, to Travis County and Williamson County. No financial information or notices are required to be disclosed; not applicable. The Mobility Authority did not hold any "surplus revenue" in FY 2018, as that term is defined by §370.003(12) of the Transportation Code. Included as part of the FY 2018 annual audit. See certification below. The Mobility Authority received an unqualified opinion for FY 2018 from an independent certified public accountant. The Mobility Authority submitted copies of the FY 2018 annual audit to Travis County and Williamson County. Work papers and reports are and will be retained for a minimum of four years. The Mobility Authority promptly provides reports and information regarding its activities when requested by Travis County or Williamson County. There is no city that is a part of the Central

Rule §26.64 Operating Records:		
The Department will have access to all	The Mobility Authority will	
operating and financial records of the RMA.	provide the Texas Department of	
The executive director will provide notification	Transportation access to all its	
if access is desired by the department.	operating and financial records	
	when requested by the	
	Department's executive director.	



Dedicating certain bridges on the Manor Expressway (290E) Phase III Project in honor of the service provided by former Mobility Authority Board Member James H. Mills

Strategic Plan Relevance: Regional Mobility

Department: Engineering

Contact: Justin Word, P.E., Director of Engineering

Associated Costs: TBD

Funding Source: Project Funds

Action Requested: Consider and act on draft resolution

Summary:

James H. Mills served as an original member of the CTRMA Board of Directors, appointed by the Williamson County Commissioners Court in 2002. During his tenure he served as a member of the Planning Committee, the Audit Committee, and the Aesthetics Committee. In addition, Mr. Mills served as Vice Chairman of the Board beginning in 2012 and continuing until his retirement in 2017. The CTRMA has had numerous successful accomplishments under the leadership of the Board during Mills' tenure. These include the opening of 183A in Williamson County, the first toll road in the state developed and operated by a regional mobility authority, as well as the Manor Expressway (290 East) which provides an east-west connection between the emerging SH 130 corridor and Austin's downtown core.

Mr. Mills was instrumental in the development of the Manor Expressway Phase III (290 East) Project. Following his observations of congestion at the interchange of the Manor Expressway (290 East) and SH 130, CTRMA investigated the feasibility of various operational improvement projects to address the congestion. Ultimately this study resulted in the development of the Manor Expressway (290 East) Phase III Project that will construct three "flyovers" at the convergence of the Manor Expressway (290 East) and SH 130. When complete, drivers will have access to a safe and efficient, free-flowing direct connection between the two facilities, which will also free up capacity at the

frontage road intersection for those who prefer the non-tolled option.

This item provides for Board approval of a resolution that designates Manor Expressway (290 East) Phase III Project's north to west and south to west flyover bridge as the "James H. Mills Bridge."

Backup Provided: Draft Resolution

GENERAL MEETING OF THE BOARD OF DIRECTORS OF THE CENTRAL TEXAS REGIONAL MOBILITY AUTHORITY

RESOLUTION NO. 18-0XX

DESIGNATION OF THE MANOR EXPRESSWAY (290E) PHASE III PROJECT'S NORTH TO WEST AND SOUTH TO WEST FLYOVER BRIDGE AS THE "JAMES H. MILLS BRIDGE"

WHEREAS, in 2001 the 77th Texas Legislature amended the Texas Transportation Code to the creation of regional mobility authorities for the purpose of constructing, maintaining and operating turnpike projects in a region of the state; and

WHEREAS, in 2002 the Central Texas Regional Mobility Authority ("CTRMA") was created at the request of Williamson and Travis counties with a mission to implement innovative, multimodal transportation solutions that reduce congestion and create transportation choices that enhance quality of life and economic vitality in the Central Texas Region; and

WHEREAS, the CTRMA is overseen by a seven-member Board of Directors who volunteer their expertise and experience to fulfill the organization's mission, with the Travis and Williamson counties Commissioners Courts each appointing three board members and the Governor appointing the Chairman; and

WHEREAS, James H. Mills served as an original member of the CTRMA Board of Directors from 2002 to 2016 and during his tenure served as a member of the Planning Committee, the Audit Committee, the Aesthetics Committee, and as Vice Chairman of the Board since 2012; and

WHERAS, the CTRMA Board has had numerous successful accomplishments under the leadership of the Board during Mills' tenure. These include the opening of 183A in Williamson County, the first toll road in the state developed and operated by a regional mobility authority, as well as the Manor Expressway (290 East) which provides an east-west connection between the emerging SH 130 corridor and Austin's downtown core.

WHEREAS, the CTRMA remains committed to implementing a Regional approach, together with CAMPO and the County sponsors, and has participated in the development of over \$1.8 billion in new roadway infrastructure for Central Texas; and

WHEREAS, following his observations of traffic congestion at the interchange of the Manor Expressway (290E) and SH 130, Mr. Mills was instrumental in the development of the Manor Expressway (290E) Phase III Project; and

WHEREAS, the Mobility Authority in coordination with the Texas Department of Transportation ("TXDOT"), is developing plans to construct three direct connectors at the SH 130 interchange to alleviate congestion, provide drivers free-flowing direct connection and free up capacity on the frontage road intersection underneath the toll facilities; and

WHEREAS, construction of the Manor Expressway (290E) Phase III Project is anticipated to begin Fall 2018; and

WHEREAS, the Manor Expressway (290E) Phase III Project is yet another example of Mr. Mills' exemplary leadership in Central Texas.

NOW, THEREFORE, BE IT RESOLVED, in recognition of Mr. Mills' dedication to the Mobility Authority and essential contribution in the creation of the Manor Expressway (290E) Phase III Project, the board hereby officially designates the Manor Expressway (290 East) Phase III Project's north to west and south to west flyover bridge as the "James H. Mills Bridge".

Adopted by the Board of Directors of the Central Texas Regional Mobility Authority on the 31st day of October 2018.

Submitted and reviewed by:	Approved:
Geoffrey Petrov, General Counsel	Ray A. Wilkerson Chairman, Board of Directors



Approve the minutes from the September 26, 2018 Regular Board Meeting

Strategic Plan Relevance:	Regional Mobility
Department:	Legal
Contact:	Geoffrey Petrov, General Counsel
Associated Costs:	N/A
Funding Source:	N/A
Action Requested:	Consider and act on draft resolution
Summary: Approve the attached dr Meeting.	raft minutes for the September 26, 2018 Regular Board
Backup provided: Draft	minutes, September 26, 2018 Regular Board Meeting

MINUTES

Regular Meeting of the Board of

Directors of the

CENTRAL TEXAS REGIONAL MOBILITY AUTHORITY

Wednesday, September 26, 2018

The meeting was held in the Mobility Authority's Lowell H. Lebermann, Jr. Board Room at 3300 N. Interstate 35, #300, Austin, Texas 78705-1849. Notice of the meeting was posted September 21, 2018 online on the website of the Mobility Authority; and in the Mobility Authority's office lobby at 3300 N. Interstate 35, #300, Austin, Texas 78705-1849.

An archived copy of the live-streamed video of this meeting is available at:

https://mobilityauthority.swagit.com/play/09262018-691

1. Welcome and opening remarks by the Chairman and the members of the Board of Directors.

After noting that a quorum of the Board was present, Chairman Wilkerson called the meeting to order at 9:06 a.m. with the following Board members present: David Armbrust, Mark Ayotte, Frank Leffingwell, Nikelle Meade, and David Singleton.

2. Opportunity for public comment.

No comments were offered.

3. Audit Committee Meeting:

David Singleton, Chairman of the Audit Committee called the Audit Committee Meeting to order at 9:08 a.m.

- A. Audit Committee meeting called to order by Committee Chairman Singleton.
- B. Mary Temple, Controller introduced auditors Michael O'Brien, Partner and Tino Robledo, Senior Manager with RSM US, LLP.

Michael O'Brien, Partner, RSM US, LLP presented the Fiscal Year 2018 Audit Reports.

C. Discuss, consider, and take appropriate action to accept the Fiscal Year 2018 Audit Reports.

Following the Board discussion, Audit Committee Chairman Singleton entertained a motion to accept the Fiscal Year 2018 Audit Reports.

MOTION: Accept the Fiscal Year 2018 Audit Reports.

RESULT: Approved (Unanimous); 6-0

MOTION: Frank Leffingwell SECONDED BY: Ray Wilkerson

AYE: Armbrust, Ayotte, Leffingwell, Meade, Singleton

NAY: None.

ADOPTED AS: Resolution No. 18-045

D. Adjourn Audit Committee.

After completing the Audit Committee, Chairman Singleton adjourned the Audit Committee meeting at 9:19 a.m. and Chairman Wilkerson reconvened the regular Board Meeting in open session at 9:19 a.m.

Regular Board Items

4. Approve the minutes from the July 25, 2018 Regular Board meeting and the August 22, 2018 Special Called Board Meeting.

MOTION: Approval for the July 25, 2018 Regular Board meeting and the August 22,

2018 Special Called Board meeting.

RESULT: Approved (Unanimous); 6-0

MOTION: Frank Leffingwell SECONDED BY: Mark Ayotte

AYE: Armbrust, Ayotte, Leffingwell, Meade, Singleton

NAY: None.

5. Accept the financial statements for July 2018 and August 2018.

Mary Temple, Controller presented this item.

MOTION: Accept the Financial Statements for July 2018 and August 2018.

RESULT: Approved (Unanimous); 6-0

MOTION: David Singleton

SECONDED BY: Frank Leffingwell

AYE: Armbrust, Ayotte, Leffingwell, Meade, Singleton

NAY: None.

ADOPTED AS: Resolution No. 18-046

6. Approve Amendment No. 2 to the CDM Smith Inc. Agreement and Authorize Future Work Authorizations for Traffic and Revenue Studies on Mobility Authority Toll Projects.

Mary Temple, Controller presented this item.

MOTION: Approve Amendment No. 2 to the CDM Smith, Inc. Agreement

RESULT: Approved (Unanimous); 6-0

MOTION: Nikelle Meade SECONDED BY: Mark Ayotte

AYE: Armbrust, Ayotte, Leffingwell, Meade, Singleton

NAY: None.

ADOPTED AS: Resolution No. 18-047

7. Consider and take appropriate action on the proposed registered account parameters, fees and charges, and billing schedule for the new Pay By Mail program.

Tracie Brown, Director of Operations presented this item.

MOTION: Approve the proposed registered account parameters, fees and charges,

and billing schedule for the new Pay By Mail program

RESULT: Approved (Unanimous); 6-0

MOTION: Nikelle Meade SECONDED BY: Mark Ayotte

AYE: Armbrust, Ayotte, Leffingwell, Meade, Singleton

NAY: None.

ADOPTED AS: Resolution No. 18-048

8. Adopt a Habitual Violator Policy for the implementation of new toll enforcement remedies and approve corresponding amendments to the Mobility Authority Policy Code.

Tracie Brown, Director of Operations presented this item.

MOTION: Adopt a Habitual Violator Policy and approve corresponding amendments

to the Mobility Authority Policy Code

RESULT: Approved (Unanimous); 6-0

MOTION: Nikelle Meade SECONDED BY: Frank Leffingwell

AYE: Armbrust, Ayotte, Leffingwell, Meade, Singleton

NAY: None.

ADOPTED AS: Resolution No. 18-049

9. Approve an interlocal agreement with the North East Texas Regional Mobility Authority for electronic and video toll collection transaction processing and image review services.

Tracie Brown, Director of Operations presented this item.

Note: John Langmore arrived at the dais at 9:46 a.m.

MOTION: Approve an interlocal agreement with the North East Texas Regional

Mobility Authority for electronic and video toll collection transaction

processing and image review services

RESULT: Approved (Unanimous); 7-0

MOTION: David Singleton SECONDED BY: Frank Leffingwell

AYE: Armbrust, Ayotte, Langmore, Leffingwell, Meade, Singleton

NAY: None.

ADOPTED AS: Resolution No. 18-050

10. Approve a contract and work authorization for construction engineering and inspection services, approve a work authorization for general engineering consultant services, and approve a contingency budget for construction phase professional services for the Manor Expressway (290E) Phase III Project.

Justin Word, P.E., Director of Engineering presented this item.

MOTION: Approve a contract and work authorization for construction engineering

and inspection services, approve a work authorization for general engineering consultant services, and approve a contingency budget for construction phase professional services for the Manor Expressway (

290E) Phase III Project

RESULT: Approved (Unanimous); 7-0

MOTION: Nikelle Meade SECONDED BY: Mark Ayotte

AYE: Armbrust, Ayotte, Leffingwell, Meade, Meade, Singleton

NAY: None.

ADOPTED AS: Resolution No. 18-051

11. Authorize the Executive Director to enter into one or more Interlocal Agreements with the Capital Area Council of Governments for Emissions and Fuel Consumption Analysis on CTRMA Facilities.

Jeff Dailey, Deputy Executive Director and Andrew Hoekzema, Director of Regional Services with the Capital Area Council of Governments presented this item.

Note: Nikelle Meade left the dais at 9:57 a.m.

MOTION: Authorize the Executive Director to enter into one or more Interlocal

Agreements with the Capital Area Council of Governments for Emissions

and Fuel Consumption Analysis on CTRMA Facilities

RESULT: Approved (Unanimous); 6-0

MOTION: frank Leffingwell SECONDED BY: John Langmore

AYE: Armbrust, Ayotte, Leffingwell, Langmore, Singleton

NAY: None.

ADOPTED AS: Resolution No. 18-052

Briefings and Reports

12. 183 South Project Update.

Justin Word, P.E., Director of Engineering and Terry Oliver, Director of Construction with Colorado River Constructors presented this item.

13. Status report on the 183 North Managed Lanes Project.

Justin Word, P.E., Director of Engineering presented this item.

14. Presentation on Transportation Innovation Initiative.

Jeff Dailey, Deputy Executive Director presented this item.

Note: Nikelle Meade returned to the dais at 10:47 a.m.

15. Presentation on potential Park & Ride locations for inclusion in the CAMPO 2045 Long Range Plan and Project Connect.

Jeff Dailey, Deputy Executive Director and Lindsey Wood, WSP presented this item.

- **16.** Executive Director Board Report
 - A. Texas Senate Committee on Transportation Hearing August 27, 2018
 Mike Heiligenstein, Executive Director presented this item.
 - B. Update on Travis County Projects
 - Mike Heiligenstein, Executive Director and Bubba Needham, Project Director with Atkins North America, Inc. presented this item.
 - C. 2018 Greater Austin Business Awards Environmental Champion Award

Mike Heiligenstein, Executive Director and Jeff Dailey, Deputy Executive Director presented this item.

Executive Session Pursuant to Government Code, Chapter 551

Chairman Wilkerson announced in open session at 11:36 a.m. that the Board would recess the meeting and reconvene in Executive Session to deliberate the following items:

- 17. Discuss acquisition of one or more parcels or interests in real property needed for the Bergstrom Expressway (183 South) Project and related legal issues, including consideration of the use of eminent domain to condemn property, pursuant to §551.072 (Deliberation Regarding Real Property; Closed Meeting) and §551.071 (Consultation with Attorney; Closed Meeting).
- **18.** Discuss the potential sale or disposition of one or more parcels or interests in surplus real property owned by the Mobility Authority and related legal issues as authorized by §551.072 (Deliberation Regarding Real Property; Closed Meeting).
- **19.** Discuss legal issues related to claims by or against the Mobility Authority; pending or contemplated litigation and any related settlement offers; or other matters as authorized by §551.071 (Consultation with Attorney).
- **20.** Discuss legal issues relating to procurement and financing of Mobility Authority transportation projects, as authorized by §551.071 (Consultation with Attorney).
- **21.** Discuss personnel matters as authorized by §551.074 (Personnel Matters).

After completing the executive session, the Board reconvened in open meeting at 12:05 p.m.

Regular Board Items

- **22.** Determine that certain real property is not necessary or useful and authorize negotiation and execution of a contract to sell the following described surplus real property interest or parcel:
 - A. Parcel 51R of the Manor Expressway (290E) Phase I Project, a 0.156-acre tract of land <u>owned by the Central Texas Regional Mobility Authority</u> and located at 9745 U.S. Highway 290 East, Austin, Travis County, Texas.

Note: David Singleton did not return to dais following Executive Session.

MOTION: Authorize the sale of Parcel 51R, an approximately 0.158 acre remainder

parcel located at <u>9745 U.S. Highway 290 east, Austin, Travis county,</u>
<u>Texas</u> that was originally acquired as part of a settlement agreement when acquiring right-of-way for the Manor Expressway (290E) Phase I Project, by

adopting the resolution presented in executive session.

RESULT: Approved (Unanimous); 6-0

MOTION: Nikelle Meade SECONDED BY: John Langmore

AYE: Armbrust, Ayotte, Leffingwell, Langmore, Meade

NAY: None.

ADOPTED AS: Resolution No. 18-053

- 23. Consideration of the use of eminent domain to condemn property: Declare a public necessity to acquire the following described parcels of land, or interests therein, for the 183 South (Bergstrom Expressway) Project; and with respect to each such parcel or interest therein, authorize any of the following actions: (i) acquisition through negotiation or by the use of eminent domain to condemn the parcel or interest therein; (ii) execution of a contract to purchase, and (ii) execution of a possession and use agreement:
 - A. Parcel E36E/F of the 183 South (Bergstrom Expressway) Project, an easement taking of 0.197 acres, from 4.392 acres of real estate, <u>owned by 8200 N. I-35 LLC, a Texas</u> <u>limited liability company</u>; and located at 912 Highway 183 South, Austin, Travis County, Texas.

Chairman Wilkerson tabled this item.

After confirming that no member of the public wished to address the Board, Chairman Wilkerson declared the meeting adjourned at 12:06 p.m.

24. Adjourn Meeting.



Backup provided:

October 31, 2018 AGENDA ITEM #6

Accept the financial statements for September 2018

Strategic Plan Relevance:	Regional Mobility
Department:	Finance
Contact:	Bill Chapman, Chief Financial Officer
Associated Costs:	N/A
Funding Source:	N/A
Action Requested:	Consider and act on draft resolution
Summary:	
Presentation and acceptance of th	ne monthly financial statements for September 2018.

Financial statements for September 2018;

Draft Resolution

GENERAL MEETING OF THE BOARD OF DIRECTORS OF THE CENTRAL TEXAS REGIONAL MOBILITY AUTHORITY

RESOLUTION NO. 18-0XX

ACCEPT THE FINANCIAL STATEMENTS FOR SEPTEMBER 2018

WHEREAS, the Central Texas Regional Mobility Authority (Mobility Authority) is empowered to procure such goods and services as it deems necessary to assist with its operations and to study and develop potential transportation projects, and is responsible to insure accurate financial records are maintained using sound and acceptable financial practices; and

WHEREAS, close scrutiny of the Mobility Authority's expenditures for goods and services, including those related to project development, as well as close scrutiny of the Mobility Authority's financial condition and records is the responsibility of the Board and its designees through procedures the Board may implement from time to time; and

WHEREAS, the Board has adopted policies and procedures intended to provide strong fiscal oversight and which authorize the Executive Director, working with the Mobility Authority's Chief Financial Officer, to review invoices, approve disbursements, and prepare and maintain accurate financial records and reports;

WHEREAS, the Executive Director, working with the Chief Financial Officer, has reviewed and authorized the disbursements necessary for the month of September 2018, and has caused financial statements to be prepared and attached to this resolution as <u>Exhibit A</u>; and

NOW THEREFORE, BE IT RESOLVED, that the Board of Directors accepts the financial statements for September2018, attached hereto as <u>Exhibit A</u>.

Adopted by the Board of Directors of the Central Texas Regional Mobility Authority on the 31st day of October 2018.

Submitted and reviewed by:	Approved:
Geoffrey Petrov, General Counsel	Ray A. Wilkerson Chairman, Board of Directors

Exhibit A

	Budget Amount FY	Actual Year	Percent of	Actual Prior
	2018	to Date	Budget	Year to Date
REVENUE				
Operating Revenue				
Toll Revenue - Tags	73,700,000	19,441,463	26.38%	15,008,912
Video Tolls	17,587,500	4,989,807	28.37%	3,084,634
Fee Revenue	6,762,500	1,473,982	21.80%	1,251,865
Total Operating Revenue	98,050,000	25,905,252	26.42%	19,345,410
Other Revenue				
Interest Income	950,000	1,075,586	113.22%	427,029
Grant Revenue	-	-	-	9,232,122
Misc Revenue	2,000	-	_	-
Total Other Revenue	952,000	1,075,586	112.98%	9,659,151
TOTAL REVENUE	\$99,002,000	\$26,980,838	27.25%	29,004,561
	\$99,002,000	\$26,980,838	27.25%	29,004,561
EXPENSES	\$99,002,000	\$26,980,838	27.25%	29,004,561
EXPENSES Salaries and Benefits				
EXPENSES Salaries and Benefits Salary Expense-Regular	4,138,603	\$26,980,838 817,796	27.25% 19.76%	29,004,561 867,641
EXPENSES Salaries and Benefits Salary Expense-Regular Salary Reserve	4,138,603 80,000	817,796 -	19.76% -	867,641 -
EXPENSES Salaries and Benefits Salary Expense-Regular Salary Reserve TCDRS	4,138,603 80,000 579,405	817,796 - 112,889	19.76% - 19.48%	867,641 - 121,001
EXPENSES Salaries and Benefits Salary Expense-Regular Salary Reserve TCDRS FICA	4,138,603 80,000 579,405 190,792	817,796 - 112,889 32,462	19.76% - 19.48% 17.01%	867,641 - 121,001 36,165
EXPENSES Salaries and Benefits Salary Expense-Regular Salary Reserve TCDRS FICA FICA MED	4,138,603 80,000 579,405 190,792 65,880	817,796 - 112,889 32,462 11,921	19.76% - 19.48% 17.01% 18.09%	867,641 - 121,001 36,165 12,512
EXPENSES Salaries and Benefits Salary Expense-Regular Salary Reserve TCDRS FICA FICA MED Health Insurance Expense	4,138,603 80,000 579,405 190,792 65,880 391,184	817,796 - 112,889 32,462 11,921 83,830	19.76% - 19.48% 17.01% 18.09% 21.43%	867,641 - 121,001 36,165 12,512 84,675
Salaries and Benefits Salary Expense-Regular Salary Reserve TCDRS FICA FICA MED Health Insurance Expense Life Insurance Expense	4,138,603 80,000 579,405 190,792 65,880 391,184 11,165	817,796 - 112,889 32,462 11,921 83,830 937	19.76% - 19.48% 17.01% 18.09% 21.43% 8.39%	867,641 - 121,001 36,165 12,512 84,675 1,100
EXPENSES Salaries and Benefits Salary Expense-Regular Salary Reserve TCDRS FICA FICA MED Health Insurance Expense Life Insurance Expense Auto Allowance Expense	4,138,603 80,000 579,405 190,792 65,880 391,184 11,165 10,200	817,796 - 112,889 32,462 11,921 83,830 937 2,125	19.76% - 19.48% 17.01% 18.09% 21.43% 8.39% 20.83%	867,641 - 121,001 36,165 12,512 84,675 1,100 2,550
Salaries and Benefits Salary Expense-Regular Salary Reserve TCDRS FICA FICA MED Health Insurance Expense Life Insurance Expense	4,138,603 80,000 579,405 190,792 65,880 391,184 11,165	817,796 - 112,889 32,462 11,921 83,830 937	19.76% - 19.48% 17.01% 18.09% 21.43% 8.39%	867,641 - 121,001 36,165 12,512 84,675 1,100

	Budget		Percent	
	Amount FY	Actual Year	of	Actual Prior
	2018	to Date	Budget	Year to Date
Administrative				
Administrative and Office Expenses				
Accounting	10,000	1,731	17.31%	1,625
Auditing	125,000	40,000	32.00%	29,500
Human Resources	35,000	602	1.72%	703
IT Services	174,000	10,485	6.03%	26,624
Internet	4,550	1,613	35.45%	32
Software Licenses	85,700	12,054	14.07%	9,563
Cell Phones	16,100	2,995	18.60%	2,191
Local Telephone Service	12,000	1,774	14.79%	3,981
Overnight Delivery Services	500	15	2.97%	5
Local Delivery Services	600	12	2.05%	-
Copy Machine	24,000	3,683	15.34%	3,557
Repair & Maintenance-General	15,500	108	0.70%	131
Community Meeting/ Events	15,000	-	-	-
Meeting Expense	16,000	1,929	12.05%	2,737
Public Notices	100	-	-	-
Toll Tag Expense	3,150	450	14.29%	450
Parking / Local Ride Share	1,800	172	9.58%	160
Mileage Reimbursement	9,900	680	6.87%	1,013
Insurance Expense	251,000	49,194	19.60%	37,425
Rent Expense	650,000	143,596	22.09%	128,776
Legal Services	396,500	805	0.20%	14,687
Total Administrative and Office Expenses	1,846,400	271,898	14.73%	263,161
Office Supplies				_
Books & Publications	5,700	1,162	20.38%	627
Office Supplies	16,000	1,692	10.58%	1,281
Misc Office Equipment	-	4,317	-	-
Computer Supplies	152,550	312	0.20%	4,273
Copy Supplies	3,000	-	-	604
Other Reports-Printing	8,000	-	-	-
Office Supplies-Printed	2,600	1,088	41.84%	-
Misc Materials & Supplies	750	-	-	-
Postage Expense	800	51	6.41%	77
Total Office Supplies _	189,400	8,622	4.55%	6,861

	Budget		Percent	
	Amount FY	Actual Year	of	Actual Prior
	2018	to Date	Budget	Year to Date
Communications and Public Relations				
Graphic Design Services	55,000	3,248	5.91%	9,500
Website Maintenance	100,300	1,955	1.95%	5,930
Research Services	450,000	-	-	-
Communications and Marketing	800,000	-	-	23,490
Advertising Expense	821,500	47,672	5.80%	35,714
Direct Mail	15,800	-	-	-
Video Production	258,820	8,820	3.41%	8,904
Photography	12,500	4,895	39.16%	215
Radio	75,000	-	-	2,893
Other Public Relations	60,000	13,475	22.46%	31,013
Promotional Items	20,000	-	-	-
Displays	5,000	-	-	2,124
Annual Report printing	5,000	2,728	54.57%	-
Direct Mail Printing	5,000	-	-	-
Other Communication Expenses	70,000	651	0.93%	1,422
Total Communications and Public Relations	2,753,920	83,445	3.03%	121,205
Employee Development				
Subscriptions	3,050	410	13.45%	574
Agency Memberships	53,500	1,732	3.24%	2,372
Continuing Education	15,500	250	1.61%	694
Professional Development	19,000	401	2.11%	-
Other Licenses	1,700	40	2.35%	-
Seminars and Conferences	41,000	5,391	13.15%	6,493
Travel	70,000	19,902	28.43%	7,768
Total Employee Development	203,750	28,127	13.80%	17,900
Financing and Banking Fees				_
Trustee Fees	45,000	7,263	16.14%	3,500
Bank Fee Expense	6,500	1,385	21.31%	1,404
Continuing Disclosure	15,000	-	-	-
Arbitrage Rebate Calculation	13,000	1,225	9.42%	8,355
Rating Agency Expense	30,000	16,000	53.33%	15,500
Total Financing and Banking Fees	109,500	25,873	23.63%	28,759
Total Administrative	5,102,970	417,964	8.19%	437,886

	Budget		Percent	
	Amount FY	Actual Year	of	Actual Prior
	2018	to Date	Budget	Year to Date
Operations and Maintenance				
Operations and Maintenance Consulting				
GEC-Trust Indenture Support	169,000	-	-	3,200
GEC-Financial Planning Support	51,000	-	-	-
GEC-Toll Ops Support	249,786	14,408	5.77%	-
GEC-Roadway Ops Support	1,129,978	14,917	1.32%	45,904
GEC-Technology Support	857,428	92,314	10.77%	-
GEC-Public Information Support	120,000	-	-	11,868
GEC-General Support	1,443,568	25,698	1.78%	29,414
General System Consultant	500,000	72,201	14.44%	39,873
Traffic Modeling	590,000	22,549	3.82%	-
Traffic and Revenue Consultant	150,000	22,450	14.97%	15,019
Total Operations and Maintenance Consulting	4,670,760	241,987	5.18%	145,277
Roadway Operations and Maintenance				
Roadway Maintenance	4,507,900	604,615	13.41%	639,422
Maintenance Supplies-Roadway	117,800	10,672	9.06%	-
Tools & Equipment Expense	1,000	131	13.11%	108
Gasoline	18,700	4,305	23.02%	3,314
Repair & Maintenance-Vehicles	6,500	1,663	25.58%	1,591
Electricity - Roadways	200,000	33,272	16.64%	28,511
Total Roadway Operations and Maintenance _	4,851,900	654,658	13.49%	672,945
Toll Processing and Collection Expense				
Image Processing and Conection Expense	3,200,000	209,429	6.54%	372,601
-		•		•
Tag Collection Fees	6,633,000	2,591,657	39.07%	1,563,683
Court Enforcement Costs	49,080	3,600	7.33%	5,250
DMV Lookup Fees	500	50	10.04%	142
Total Processing and Collection Expense _	9,882,580	2,804,737	28.38%	1,941,677

	Budget		Percent	
	Amount FY	Actual Year	of	Actual Prior
	2018	to Date	Budget	Year to Date
Toll Operations Expense				
Generator Fuel	2,000	-	-	42
Fire and Burglar Alarm	500	123	24.67%	123
Refuse	1,500	271	18.09%	270
Telecommunications	120,000	10,957	9.13%	29,721
Water - Irrigation	10,000	376	3.76%	2,196
Electricity	2,500	383	15.33%	400
ETC spare parts expense	50,000	-	-	-
Repair & Maintenace Toll Equip	5,000	-	-	-
Law Enforcement	290,000	181,204	62.48%	68,571
ETC Maintenance Contract	1,988,386	170,807	8.59%	-
ETC Toll Management Center System Operation	360,000	-	-	-
ETC Development	1,636,000	-	-	-
ETC Testing	100,000	-	-	-
Total Toll Operations Expense	4,565,886	364,122	7.97%	101,323
Total Operations and Maintenance	23,971,126	4,065,504	16.96%	2,861,221
Other Expenses				
Special Projects and Contingencies				
HERO	148,000	-	-	113,067
Special Projects	500,000	-	-	-
71 Express Net Revenue Payment	3,635,405	750,000	20.63%	234,123
Technology Task Force	650,000	14,047	2.16%	-
Other Contractual Svcs	150,000	23,690	15.79%	19,666
Contingency	250,000	-	-	-
Total Special Projects and Contingencies	5,333,405	787,737	14.77%	366,856

	Budget		Percent	
	Amount FY	Actual Year	of	Actual Prior
	2018	to Date	Budget	Year to Date
Non Cash Expenses				
Amortization Expense	487,699	110,211	22.60%	126,030
Amort Expense - Refund Savings	1,027,860	259,190	25.22%	258,295
Dep Exp- Furniture & Fixtures	3,014	653	21.68%	653
Dep Expense - Equipment	15,999	4,000	25.00%	4,757
Dep Expense - Autos & Trucks	37,437	6,659	17.79%	4,169
Dep Expense-Buildng & Toll Fac	176,748	44,187	25.00%	44,279
Dep Expense-Highways & Bridges	22,541,478	3,578,891	15.88%	4,734,093
Dep Expense-Toll Equipment	2,485,026	456,859	18.38%	605,814
Dep Expense - Signs	326,893	81,473	24.92%	81,473
Dep Expense-Land Improvemts	884,934	221,234	25.00%	221,234
Depreciation Expense-Computers	20,317	3,201	15.76%	3,302
Total Non Cash Expenses	28,007,405	4,766,559	17.02%	6,084,098
Total Other Expenses	33,340,810	5,554,296	16.66%	6,450,954
Non Operating Expenses				
Bond issuance expense	1,413,508	56,688	4.01%	56,688
Interest Expense	40,371,558	8,232,664	20.39%	7,835,143
CAMPO RIF Payment	2,000,000	2,000,000	100.00%	-
Community Initiatives	275,000	10,442	3.80%	5,000
Total Non Operating Expenses	44,060,066	10,299,794	23.38%	7,896,831
TOTAL EXPENSES	\$112,082,889	\$21,416,571	19.11%	\$18,793,374
Net Income	(\$13,080,889)	\$5,564,267		10,211,187

Central Texas Regional Mobility Authority Balance Sheet as of September 30, 2018

	as of 09/30/2018		as of 09/30/2017		
	ASSETS				
Current Assets					
Cash					
Regions Operating Account	\$ 397,813		\$ 188,533		
Cash in TexStar	828,269		707,666		
Regions Payroll Account	28,997		53,328		
Restricted Cash					
Goldman Sachs FSGF 465	105,050,170		109,739,349		
Restricted Cash - TexSTAR	158,085,881		208,833,026		
Overpayments account	261,312	-	176,520		
Total Cash and Cash Equivalents		264,652,442		319,698,42	
ccounts Receivable					
Accounts Receivable	1,141,083		-		
Due From Other Agencies	4,685		3,966		
Due From TTA	1,476,645		1,996,837		
Due From NTTA	598,487		1,355,956		
Due From HCTRA	2,034,572		1,232,568		
Due From TxDOT	837,975		20,841,300		
Interest Receivable	561,279		172,341		
Total Receivables		6,654,726		25,602,96	
hort Term Investments					
Treasuries	24,891,016		-		
Agencies	154,446,581		111,147,036		
Total Short Term Investments		179,337,597		111,147,03	
otal Current Assets	-	450,644,766	•	456,448,42	
otal Construction in Progress		648,942,226		599,828,51	
ixed Assets (Net of Depreciation and Amortization)					
Computer	26,932		37,479		
Computer Software	901,437		1,247,378		
Furniture and Fixtures	11,979		14,593		
Equipment	15,372		31,371		
Autos and Trucks	52,858		72,858		
Buildings and Toll Facilities	5,069,512		5,246,260		
Highways and Bridges	894,207,475		759,785,564		
Toll Equipment	18,017,723		15,384,181		
Signs	10,554,996		10,848,989		
Land Improvements	9,517,771		10,402,705		
Right of way	88,149,606		88,148,106		
Leasehold Improvements	129,106		144,146		
Total Fixed Assets		1,026,654,769	111,110	891,363,62	
other Assets		1,020,03 .,, 03		031,003,02	
Intangible Assets-Net	103,215,701		104,267,037		
2005 Bond Insurance Costs	4,234,580		4,448,088		
Prepaid Insurance	1,037		1,037		
Prepaid Expenses	275		-		
Deferred Outflows (pension related)	290,396		- 711,563		
Pension Asset	826,397		355,139		
Total Other Assets	020,337	108,568,386	333,133	109,782,86	
Total Other Assets	-	100,300,300	•	103,702,00	
Total Assets	=	\$ 2,234,810,147		\$ 2,057,423,43	

Central Texas Regional Mobility Authority Balance Sheet as of September 30, 2018

	as of 09/30/2018		as of 09	as of 09/30/2017	
	LIABILITIES	3/30/2010	as 01 03	730/2017	
Current Liabilities	LIABILITIES				
Accounts Payable	\$ 122,131		\$ 14,596,211		
Construction Payable	2,023,774		18,726		
Overpayments	264,193		179,162		
Interest Payable	12,959,389		12,995,163		
Deferred Compensation Payable	142		142		
TCDRS Payable	54,291		79,080		
Medical Reimbursement Payable	-		1,735		
Due to other Agencies	4,028,228		2,000,629		
Due to TTA	2,854,417		1,189,274		
Due to NTTA	249,280		165,256		
Due to HCTRA	145,577		149,894		
Due to Other Entities	1,363,416		5,033,050		
71E TxDOT Obligation - ST	2,320,166		885,120		
Total Current Liabilities	2,320,100	26,385,004	003,120	37,293,443	
		20,303,001		37,233,113	
Long Term Liabilities Compensated Absences	282,775		182,441		
•					
Deferred Inflows (pension related)	278,184		286,449	460 001	
Long Term Payables		560,959		468,891	
Bonds Payable Senior Lien Revenue Bonds:					
Senior Lien Revenue Bonds: Senior Lien Revenue Bonds 2010	74 702 624		70 022 041		
Senior Lien Revenue Bonds 2010 Senior Lien Revenue Bonds 2011	74,792,634		70,032,841		
	15,663,087		14,725,846		
Senior Refunding Bonds 2013	139,885,000		143,685,000		
Senior Lien Revenue Bonds 2015	298,790,000		298,790,000		
Senior Lien Put Bnd 2015	68,785,000		68,785,000		
Senior Lien Refunding Revenue Bonds 2016	358,030,000		358,030,000		
Sn Lien Rev Bnd Prem/Disc 2013	7,653,948		9,533,948		
Sn Lien Revenue Bnd Prem 2015	20,478,222		21,674,727		
Sn Lien Put Bnd Prem 2015	3,260,331		5,123,635		
Senior lien premium 2016 revenue bonds	50,617,572	. 4 027 055 705	54,937,821	1 045 240 040	
Total Senior Lien Revenue Bonds		1,037,955,795		1,045,318,819	
Sub Lien Revenue Bonds:					
Sub Refunding Bnds 2013	100,530,000		101,530,000		
Sub Debt Refunding Bonds 2016	74,305,000		74,690,000		
Sub Refunding 2013 Prem/Disc	1,716,141		2,201,160		
Sub Refunding 2016 Prem/Disc	8,939,527	. <u>-</u>	9,805,704		
Total Sub Lien Revenue Bonds		185,490,668		188,226,864	
Other Obligations					
TIFIA note 2015	146,862,179		52,935		
SIB loan 2015	32,069,573		30,824,177		
State Highway Fund Loan 2015	32,069,603		30,824,177		
State 45SW Loan	18,000,000		-		
2013 American Bank Loan	-		3,570,000		
71E TxDOT Obligation - LT	62,332,058		65,000,000		
Total Other Obligations		291,333,413		130,271,289	
Total Long Term Liabilities	•	1,515,340,835	-	1,364,285,862	
Total Liabilities	•	1,541,725,839	-	1,401,579,306	
	NET ASSETS		=		
Contributed Capital	NEI ASSEIS	121 202 201		126 725 550	
·		121,202,391		136,725,550 508,907,392	
Net Assets Beginning		566,312,022		•	
Current Year Operations Total Net Assets		5,569,895 693,084,308	-	10,211,187 655,844,128	
iotai NCL ASSELS	;	0.5,004,300	=	033,044,120	
Total Liabilities and Net Assets	:	\$ 2,234,810,147	=	\$ 2,057,423,434	

Cash flows from operating activities: Receipts from toll fees \$ 24,200,375 Receipts from interest income (368,795) Receipts from interest income (368,795) Receipts from interest income (7,069,308) Payments to employees (1,120,898) Net cash flows provided by (used in) operating activities: Proceeds from notes payable 112,949,828 Receipts from Department of Transportation 7,350 Interest payments (25,622,158) Acquisitions of construction in progres (42,122,242) Net cash flows provided by (used in) capital and related financing activities Table of the payments (25,622,158) Acquisitions of construction in progres (42,122,242) Net cash flows provided by (used in) capital and related financing activities Table of the payments (205,330,280) Receipts from Investing activities (1,075,586 Purchase of investments (205,330,280) Proceeds from sale or maturity of investments (205,330,280) Proceeds from sale or maturity of investments (205,330,280) Proceeds from sale or maturity of investments (205,330,280) Receipts from sale or maturity of investments (205,330,280)	Central Texas Regional Mobility Authority	
Cash flows from operating activities: \$ 24,200,375 Receipts from toll fees (368,795) Receipts from interest income (368,795) Payments to vendors (7,069,308) Payments to employees (1,120,898) Net cash flows provided by (used in) operating activities 112,949,828 Receipts from notes payable 112,949,828 Receipts from Department of Transportation 7,350 Interest payments (25,622,158) Acquisitions of construction in progress (42,122,242) Net cash flows provided by (used in) capital and related financing activities 45,212,778 Interest income 1,075,586 Purchase of investments (205,390,260) Purchase of investments (205,390,260) Proceeds from sale or maturity of investments 80,026,068 Proceeds from sale or maturity of investments (63,432,454) Cash and cash equivalents at beginning of period 169,170,746 Cash and cash equivalents at end of period 169,170,746 Cash and cash equivalents at end of period 4,507,368 Changes in assets and liabilities: 4,507,368 Changes		
Receipts from toll fees 3 (36,795) Receipts from interest income (36,87,796) Payments to vendors (1,10,898) Net eash flows provided by (used in) operating activities 15,641,374 Cash flows from capital and related financing activities: Froceeds from notes payable 112,949,828 Receipts from Department of Transportation 7,350 Interest payments (25,622,158) Acquisitions of construction in progress (42,122,242) Net cash flows provided by (used in) capital and related financing activities 45,212,778 Tested financing activities Linterest income 1,075,586 Purchase of investments (205,390,260) Proceeds from sale or maturity of investments (205,390,260) Proceeds from sale or maturity of investments (205,390,260) Net cash flows provided by (used in) investing activities (124,286,606) Net increase (decrease) in cash and cash equivalents (63,432,454) Cash and cash equivalents at beginning of period 169,170,746 Cash and cash equivalents at end of period 1		
Cash flows from capital and related financing activities: Proceeds from notes payable 112,949,828 Receipts from Department of Transportation 7,350 Interest payments (25,622,158) Acquisitions of construction in progress (42,122,242) Net cash flows provided by (used in) capital and related financing activities 45,212,778 Cash flows from investing activities: Interest income 1,075,586 Purchase of investments (205,390,260) Proceeds from sale or maturity of investments 80,028,068 Net cash flows provided by (used in) investing activities (124,286,606) Net increase (decrease) in cash and cash equivalents (124,286,606) Net increase (decrease) in cash and cash equivalents 169,170,746 Cash and cash equivalents at beginning of period 169,170,746 Cash and cash equivalents at end of period 105,738,292 Reconciliation of change in net assets to net cash provided by operating activities: Operating income 4,507,368 Changes in assets and liabilities: (Increase) decrease in accounts receivable (2,132,586) (Increase) decrease in accounts payable (2,311,5	Receipts from toll fees Receipts from interest income Payments to vendors Payments to employees	\$ (368,795) (7,069,308) (1,120,898)
Proceeds from notes payable 112,949,828 Receipts from Department of Transportation 7,350 Interest payments (25,622,158) Acquisitions of construction in progress (42,122,242) Net cash flows provided by (used in) capital and related financing activities 45,212,778 Cash flows from investing activities Interest income 1,075,586 Purchase of investments (205,390,260) Proceeds from sale or maturity of investments 80,028,068 Net cash flows provided by (used in) investing activities (124,286,606) Net increase (decrease) in cash and cash equivalents (63,432,454) Cash and cash equivalents at beginning of period 169,170,746 Cash and cash equivalents at end of period \$ 105,738,292 Reconciliation of change in net assets to net cash provided by operating activities: Operating income \$ 13,069,716 Adjustments to reconcile change in net assets to net cash provided by operating activities: 4,507,368 Obercaision and amortization 4,507,368 Changes in assets and liabilities: (2,132,586) (Increase) decrease in accounts receivable (2,132,586)	Net cash flows provided by (used in) operating activities	 15,641,374
Interest income	Proceeds from notes payable Receipts from Department of Transportation Interest payments Acquisitions of construction in progress Net cash flows provided by (used in) capital and	 7,350 (25,622,158) (42,122,242)
Cash and cash equivalents at beginning of period Cash and cash equivalents at end of period Reconciliation of change in net assets to net cash provided by operating activities: Operating income \$ 13,069,716 Adjustments to reconcile change in net assets to net cash provided by operating activities: Depreciation and amortization Changes in assets and liabilities: (Increase) decrease in accounts receivable (Increase) decrease in prepaid expenses and other assets (Decrease) increase in accounts payable (Decrease) increase in accounts payable (Decrease) in accrued expenses Total adjustments Net cash flows provided by (used in) operating activities Reconciliation of cash and cash equivalents Unrestricted cash and cash equivalents \$ 688,123 Restricted cash and cash equivalents \$ 105,050,170	Interest income Purchase of investments Proceeds from sale or maturity of investments	(205,390,260) 80,028,068
Reconciliation of change in net assets to net cash provided by operating activities: Operating income \$ 13,069,716 Adjustments to reconcile change in net assets to net cash provided by operating activities: Depreciation and amortization 4,507,368 Changes in assets and liabilities: (Increase) decrease in accounts receivable (2,132,586) (Increase) decrease in prepaid expenses and other assets (2,311,532) Increase (decrease) in accounts payable (2,311,532) Increase (decrease) in accrued expenses 2,463,202 Total adjustments 2,571,658 Net cash flows provided by (used in) operating activities \$ 15,641,374 Reconciliation of cash and cash equivalents \$ 688,123 Restricted cash and cash equivalents \$ 105,050,170	Net increase (decrease) in cash and cash equivalents	(63,432,454)
Operating income \$ 13,069,716 Adjustments to reconcile change in net assets to net cash provided by operating activities: Depreciation and amortization 4,507,368 Changes in assets and liabilities: (Increase) decrease in accounts receivable (2,132,586) (Increase) decrease in prepaid expenses and other assets 45,206 (Decrease) increase in accounts payable (2,311,532) Increase (decrease) in accrued expenses 2,463,202 Total adjustments 2,571,658 Net cash flows provided by (used in) operating activities \$ 15,641,374 Reconciliation of cash and cash equivalents: Unrestricted cash and cash equivalents \$ 688,123 Restricted cash and cash equivalents \$ 105,050,170		\$
Adjustments to reconcile change in net assets to net cash provided by operating activities: Depreciation and amortization 4,507,368 Changes in assets and liabilities: (Increase) decrease in accounts receivable (Increase) decrease in prepaid expenses and other assets 45,206 (Decrease) increase in accounts payable (Decrease) in accrued expenses 2,463,202 Increase (decrease) in accrued expenses 2,463,202 Total adjustments Net cash flows provided by (used in) operating activities Reconciliation of cash and cash equivalents: Unrestricted cash and cash equivalents \$ 688,123 Restricted cash and cash equivalents \$ 105,050,170	Reconciliation of change in net assets to net cash provided by operating activities:	
Depreciation and amortization 4,507,368 Changes in assets and liabilities: (Increase) decrease in accounts receivable (Increase) decrease in prepaid expenses and other assets (Decrease) increase in accounts payable (Decrease) increase in accounts payable (Decrease) in accrued expenses Increase (decrease) in accrued expenses 2,463,202 Total adjustments 2,571,658 Net cash flows provided by (used in) operating activities Reconciliation of cash and cash equivalents: Unrestricted cash and cash equivalents \$ 688,123 Restricted cash and cash equivalents \$ 105,050,170	Adjustments to reconcile change in net assets to	\$ 13,069,716
(Increase) decrease in accounts receivable (Increase) decrease in prepaid expenses and other assets (Decrease) increase in accounts payable (Increase) decrease in accounts payable (Decrease) increase in accounts payable (Increase) decrease in prepaid expenses (Increase) decrease in prepaid expenses (Increase) decrease in prepaid expenses and other assets (Increase) decrease in accounts payable (Increase)	Depreciation and amortization	4,507,368
Reconciliation of cash and cash equivalents: Unrestricted cash and cash equivalents Restricted cash and cash equivalents \$ 688,123 105,050,170	(Increase) decrease in accounts receivable (Increase) decrease in prepaid expenses and other assets (Decrease) increase in accounts payable Increase (decrease) in accrued expenses	 45,206 (2,311,532) 2,463,202
Unrestricted cash and cash equivalents \$ 688,123 Restricted cash and cash equivalents 105,050,170	Net cash flows provided by (used in) operating activities	\$ 15,641,374
Unrestricted cash and cash equivalents \$ 688,123 Restricted cash and cash equivalents 105,050,170	Reconciliation of cash and cash equivalents:	
<u> </u>	Unrestricted cash and cash equivalents	\$
	Total	\$ 105,738,292

INVESTMENTS by FUND

TexSTAR
Goldman Sachs
Agencies & Treasury Notes

158,258,534.35 98,961,919.39 179,337,596.59

\$ 436,558,050.33

		Balance
Renewal & Replacement Fund	S	eptember 30, 2018
TexSTAR	515,321.79	
Goldman Sachs	88,429.49	
Agencies/ Treasuries Grant Fund		603,751.28
TexSTAR	4,313,437.13	
Goldman Sachs	508,648.44	
Agencies/ Treasuries	4,934,717.21	9,756,802.78
Senior Debt Service Reserve Fund TexSTAR	5,800,111.90	
Goldman Sachs	5,807,412.98	
Agencies/ Treasuries 2010 Senior Lien DSF	69,699,881.59	81,307,406.47
Goldman Sachs	1,111,077.47	
TexSTAR	.,,	1,111,077.47
2011 Debt Service Acct		
Goldman Sachs 2013 Sr Debt Service Acct	764,469.14	764,469.14
Goldman Sachs	4,376,720.76	4,376,720.76
2013 Sub Debt Service Account		
Goldman Sachs	2,656,290.34	2,656,290.34
2015 Sr Capitalized Interest Goldman Sachs	10.96	39,274,915.63
TexSTAR	39,274,904.67	
2015A Debt Service Account		
Goldman Sachs 2015B Debt Service Account	•	-
Goldman Sachs	865,573.61	865,573.61
2016 Sr Lien Rev Refunding Debt Service Account	5.000.040.05	5 000 040 05
Goldman Sachs 2016 Sub Lien Rev Refunding Debt Service Account	5,822,942.25	5,822,942.25
Goldman Sachs	1,146,454.86	1,146,454.86
2016 Sub Lein Rev Refunding DSR	4 000 050 04	
Goldman Sachs Agencies/ Treasuries	1,832,058.31 4,934,717.21	6,766,775.52
Operating Fund	, ,	.,,
TexSTAR	828,268.96	
TexSTAR-Trustee Goldman Sachs	2,832,945.70 2,708.11	3,663,922.77
Revenue Fund	_,	-,,-
Goldman Sachs	2,309,372.49	2,309,372.49
General Fund TexSTAR	25,230,382.85	
Goldman Sachs	30,120,626.30	
Agencies/ Treasuries 2013 Sub Debt Service Reserve Fund	9,976,809.21	65,327,818.36
TexSTAR	5,116,223.60	
Goldman Sachs	3,534,737.23	8,650,960.83
71E Revenue Fund		
Goldman Sachs MoPac Revenue Fund	6,035,875.06	6,035,875.06
Goldman Sachs	88,315.98	88,315.98
MoPac Construction Fund	30,010.00	00,010.00
Goldman Sachs	14,739,542.44	14,739,542.44
MoPac General Fund Goldman Sachs		
MoPac Operating Fund		
Goldman Sachs	157,191.39	157,191.39
MoPac Loan Repayment Fund	40.400.07	40 400 07
Goldman Sachs 2015B Project Account	49,126.27	49,126.27
Goldman Sachs	8,222,930.87	
Agencies/ Treasuries	25,016,115.70	40.004.040.40
TexSTAR 2015 TIFIA Project Account	7,722,871.85	40,961,918.42
Goldman Sachs	270,239.05	
TexSTAR	48,881,877.59	
Agencies/ Treasuries 2015 SIB Project Account	64,775,355.67	113,927,472.31
TexSTAR	0.00	
Goldman Sachs	0.00	0.00
2011 Sr Financial Assistance Fund		47740400
Goldman Sachs TexSTAR	4.17 17,742,188.31	17,742,192.48
5SW Project Fund	,. 42,100.01	
Goldman Sachs	8,005,752.13	8,005,752.13
45SW Trust Account Travis County Goldman Sachs	445,409.29	445,409.29
	\$	436,558,050.33

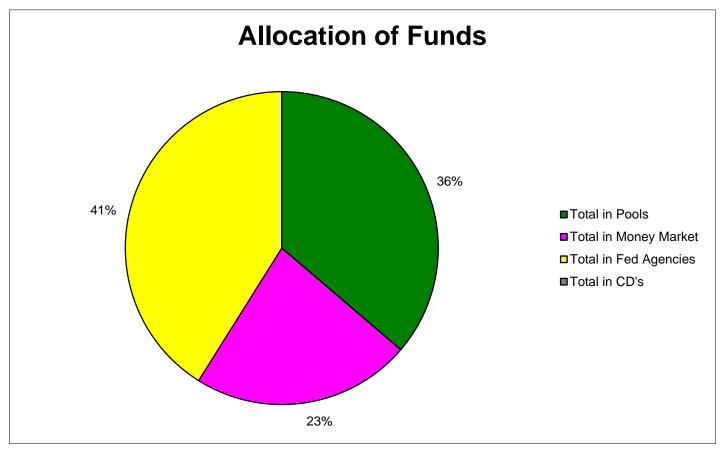
CTRMA INVESTMENT REPORT

			Month En	ding 09/30/18			Ī
	Balance 9/1/2018	Additions	Discount	Accrued Interest	Withdrawals	Balance 9/30/2018	Rate September
Amount in Trustee TexStar							
2011 Sr Lien Financial Assist Fund	17,713,083.53			29,104.78		17,742,188.31	1.9995%
2013 Sub Lien Debt Service Reserve	5,107,830.80			8,392.80		5,116,223.60	1.9995%
General Fund	25,188,994.24			41,388.61		25,230,382.85	1.9995%
Trustee Operating Fund	2,604,033.33	3,024,790.39		4,121.98	2,800,000.00	2,832,945.70	1.9995%
Renewal and Replacement	514,476.41			845.38		515,321.79	1.9995%
Grant Fund	4,306,361.26			7,075.87		4,313,437.13	
Senior Lien Debt Service Reserve Fund	5,790,597.25			9,514.65		5,800,111.90	
2015A Sr Ln Project Cap Interest	39,210,477.06			64,427.61		39,274,904.67	
2015B Sr Ln Project	7,710,203.03			12,668.82		7,722,871.85	
2015C TIFIA Project	53,794,380.08			87,497.51	5,000,000.00	48,881,877.59	
2015E SIB Project Account	4,400,200.91			6,444.03	4,406,644.94	0.00	1.9995%
	166,340,637.90	3,024,790.39		271,482.04	12,206,644.94	157,430,265.39	
Amount in TexStar Operating Fund	127,415.14	2,800,000.00		853.82	2,100,000.00	828,268.96	1.9995%
Goldman Sachs							
Operating Fund	24,750.00	3,002,708.11		40.39	3,024,790.39	2,708.11	1.890%
45SW Trust Account Travis County	445,265,16	-,,		694.13	550.00	445,409.29	
45SW Project Fund	11,380,609.78			19,889.34	3,394,746.99	8,005,752.13	
2015B Project Account	8,116,504.03	93,750.00		12,676.84	.,,	8,222,930.87	1.890%
2015C TIFIA Project Account	224,177.82	5,000,000.00		7,043.70	4,960,982.47	270,239.05	1.890%
2015E SIB Project Account	202,456.70	4,406,644.94		428.54	4,609,530.18	0.00	
2011 Sr Financial Assistance Fund	4.16			0.01		4.17	1.890%
2010 Senior DSF	959,706.70	149,976.11		1,394.66		1,111,077.47	1.890%
2011 Senior Lien Debt Service Acct	763,276.99			1,192.15		764,469.14	1.890%
2013 Senior Lien Debt Service Acct	3,502,836.58	869,017.46		4,866.72		4,376,720.76	1.890%
2013 Subordinate Debt Service Acct	1,948,753.51	704,983.34		2,553.49		2,656,290.34	1.890%
2015 Sr Capitalized Interest	10.94			0.02		10.96	
2015B Debt Service Acct	578,996.62	285,871.46		705.53		865,573.61	
2016 Sr Lien Rev Refunding Debt Service Account	4,840,571.55	975,488.63		6,882.07		5,822,942.25	
2016 Sub Lien Rev Refunding Debt Service Account	833,059.85	312,311.05		1,083.96		1,146,454.86	
2016 Sub Lein Rev Refunding DSR	1,829,235.40			2,822.91		1,832,058.31	1.890%
Grant Fund	507,889.09			759.35		508,648.44	
Renewal and Replacement	88,291.59			137.90		88,429.49	
Revenue Fund	4,480,052.65	6,503,700.39		6,445.39	8,680,825.94	2,309,372.49	
General Fund	29,533,029.65	949,529.81		47,456.78	409,389.94	30,120,626.30	
Senior Lien Debt Service Reserve Fund	5,798,493.00			8,919.98		5,807,412.98	
71E Revenue Fund	5,252,450.96	803,272.90		7,416.47	27,265.27	6,035,875.06	
2013 Sub Debt Service Reserve Fund	3,529,224.98			5,512.25		3,534,737.23	
MoPac Revenue Fund	69,393.01	345,872.48		239.21	327,188.72	88,315.98	
MoPac General Fund	0.00	070 070 00		0.00	400 000 00	0.00	
MoPac Operating Fund	9,309.55	278,072.89		112.63	130,303.68	157,191.39	
MoPac Loan Repayment Fund	0.00	49,115.83		10.44	CE 4 777 FO	49,126.27	1.890%
MoPac Managed Lane Construction Fund	15,370,313.33	24 720 245 40	0.00	24,006.69	654,777.58 26,220,351.16	14,739,542.44	
	100,288,663.60	24,730,315.40	0.00	163,291.55	26,220,351.16	98,961,919.39	
Amount in Fed Agencies and Treasuries							
Amortized Principal	179,215,013.52		122,583.07			179,337,596.59	
·	179,215,013.52	0.00	122,583.07	0.00	0.00	179,337,596.59	†
Certificates of Deposit							
Total in Pools	166,468,053.04	5,824,790.39		272,335.86	14,306,644.94	158,258,534.35	
Total in GS FSGF	100,288,663.60	24,730,315.40		163,291.55	26,220,351.16	98,961,919.39	
Total in Fed Agencies and Treasuries	179,215,013.52	0.00	122,583.07	22,	0.00	179,337,596.59	
Total Invested	445,971,730.16	30,555,105.79	122,583.07	435,627.41	40,526,996.10	436,558,050.33	<u> </u>

All Investments in the portfollio are in compliance with the CTRMA's Investment policy and the relevent provisions of the Public Funds Investment Act Chapter 2256.023

William Chapman, CFO
Mary Temple, Controller

9/30/2018



Amount of Investments As of September 30, 2018

Agency	CUSIP#	COST	Book Value	Market Value	Yield to Maturity	Purchased	Matures	FUND
Federal Home Ioan Bank	313378QK0	10,253,642.07	10,041,168.23	9,979,290.00	1.0369%	2/8/2016	3/8/2019 2015B Sr Proj	ect
US Treasury Note	919828A34	9,952,900.00	9,986,542.86	9,984,375.00	2.0748%	5/2/2018	11/30/2018 2015B Sr Proj	ect
Federal Home Ioan Bank	3135G0P49sub	4,921,265.00	4,934,717.21	4,927,935.00	2.4520%	7/20/2018	8/28/2019 2016 Sub DSR	RF
Federal Home Ioan Bank	3135G0P49	19,685,060.00	19,738,868.84	19,711,740.00	2.4520%	7/20/2018	8/28/2019 Senior DSRF	
Fannie Mae	3135G0G72	19,946,880.00	19,991,146.68	19,954,840.00	1.3401%	9/15/2017	12/14/2018 Senior DSRF	
US Treasury Note	912828C65	19,929,687.50	19,969,866.07	19,914,062.60	1.9260%	1/25/2018	3/31/2019 Senior DSRF	
Farmer Mac	3132X0W64	10,000,000.00	10,000,000.00	9,990,980.00	2.3297%	5/8/2018	5/15/2019 Senior DSRF	
US Treasury Note	912828B33	4,981,640.63	4,988,404.61	4,984,375.00	2.1997%	7/20/2018	1/31/2019 2015B Sr Proj	ect
US Treasury Note	912828B33a	9,963,281.25	9,976,809.21	9,968,750.00	2.1997%	7/20/2018	1/31/2019 General	
Fannie Mae	3135G0P49gnt	4,921,265.00	4,934,717.21	4,927,935.00	2.4520%	7/20/2018	8/28/2019 Grant Fund	
US Treasury Note	912828D23	9,946,093.75	9,959,570.31	9,950,781.30	2.3250%	7/20/2018	4/30/2019 2015C TIFIA P	roject
Federal Home Ioan Bank	313385M78	19,884,444.44	19,965,333.33	19,962,980.00	2.0396%	7/20/2018	11/1/2018 2015C TIFIA P	roject
Federal Home Ioan Bank	3137EADZ9	19,824,200.00	19,870,637.74	19,858,600.00	2.3352%	7/20/2018	4/15/2019 2015C TIFIA P	roject
US Treasury Note	912828A34	14,929,350.00	14,979,814.29	14,976,562.50	2.0708%	5/2/2018	11/30/2018 2015C TIFIA P	roject
-	_	179,139,709.64	179,337,596.59	179,093,206.40				-

			Cummulative	9/30/2018		Interest	Income	September 30, 2018
Agency	CUSIP#	COST	Amortization	Book Value	Maturity Value	Accrued Interest	Amortization	Interest Earned
Federal Home loan Bank	313378QK0	10,253,642.07	212,473.84	10,041,168.23	10,000,000.00	15,625.00	(6,861.37)	8,763.63
US Treasury Note	919828A34	9,952,900.00	(33,642.86)	9,986,542.86	10,000,000.00	10,416.67	6,728.57	17,145.24
Federal Home loan Bank	3135G0P49sub	4,921,265.00	13,452.21	4,934,717.21	25,000,000.00	4,166.67	5,934.80	10,101.47
Federal Home loan Bank	3135G0P49	19,685,060.00	53,808.84	19,738,868.84	20,000,000.00	16,666.67	23,739.20	40,405.87
Fannie Mae	3135G0G72	19,946,880.00	(44,266.68)	19,991,146.68	20,000,000.00	18,750.00	2,951.11	21,701.11
US Treasury Note	912828C65	19,929,687.50	(40,178.57)	19,969,866.07	20,000,000.00	27,083.33	5,022.32	32,105.65
Farmer Mac	3132X0W64	10,000,000.00	-	10,000,000.00	10,000,000.00	19,416.67	-	19,416.67
US Treasury Note	912828B33	4,981,640.63	6,763.98	4,988,404.61	5,000,000.00	5,921.05	2,898.85	8,819.90
US Treasury Note	912828B33a	9,963,281.25	(13,527.96)	9,976,809.21	10,000,000.00	11,842.11	5,797.70	17,639.81
Fannie Mae	3135G0P49gnt	4,921,265.00	13,452.21	4,934,717.21	5,000,000.00	4,166.67	5,934.80	10,101.47
US Treasury Note	912828D23	9,946,093.75	13,476.56	9,959,570.31	10,000,000.00	13,541.67	5,775.67	19,317.34
Federal Home loan Bank	313385M78	19,884,444.44	80,888.89	19,965,333.33	20,000,000.00	-	34,666.67	34,666.67
Federal Home loan Bank	3137EADZ9	19,824,200.00	46,437.74	19,870,637.74	20,000,000.00	18,750.00	19,901.89	38,651.89
US Treasury Note	912828A34	14,929,350.00	(50,464.29)	14,979,814.29	15,000,000.00	15,625.00	10,092.86	25,717.86
-	-	179,139,709.64	258,673.91	179,337,596.59	200,000,000.00	181,971.51	122,583.07	304,554.58

ESCROW FUNDS

Travis County Escrow Fund - Elroy Road

_	Balance		Accrued		Balance
·	9/1/2018	Additions	Interest	Withdrawals	9/30/2018
Goldman Sachs	2,162,493.18		3,377.56	138,113.80	2,027,756.94

Campo Regional Infrastructure Fund

_	Balance		Accrued		Balance
•	9/1/2018	Additions	Interest	Withdrawals	9/30/2018
Goldman Sachs	4,024,418.52		3,264.85	-	4,027,683.37

183S Utility Custody Deposit

	Balance		Accrued		Balance
_	9/1/2018	Additions	Interest	Withdrawals	9/30/2018
Goldman Sachs	30,927.54	225,000.00	39.49	223,157.14	32,809.89
TexStar	879,211.30	-	1,404.43	225,000.00	655,615.73



183 South Design-Build Project

Contingency Status September 30, 2018



Original Construction Contract Value: \$581,545,700

Tot	al Pro	ject Contingency	\$47,860,000
	CO#1	City of Austin ILA Adjustment	(\$2,779,934)
	CO#2	Addition of Coping to Soil Nail Walls	\$742,385
	CO#4	Greenroads Implementation	\$362,280
SI	CO#6	51st Street Parking Trailhead	\$477,583
ior	CO#9	Patton Interchange Revisions	\$3,488,230
gat		Others Less than \$300,000 (6)	\$549,576
Obligations	Execut	ed Change Orders	\$2,840,120
O			
	Change	e Orders Under Negotiation	\$12,660,000
	Potent	ial Contractual Obligations	\$10,590,000
(-) 1	Total O	oligations	\$26,090,120
Rer	mainin	g Project Contingency	\$21,769,880



SH 45SW Construction

Contingency Status September 30, 2018



Original Construction Contract Value: \$75,103,623

Tot	tal Proje	ct Contingency	\$ 7,520,000
	CO #01	Asbestos Removal	\$ 1,962
	CO #02	TCEQ Protection Plan	\$ 103,773
	CO #03	Conduit Installation Revision	\$ (11,970)
	CO #04	Installation of PEC and TWC Conduits	\$ 458,439
	CO #05	Installation of SSTR Drilled Shafts and Moment Slab	\$ 538,945
	CO #06	Feature 004 Protection and Bridge Drain Assembly	\$ 2,932
	CO #07	Traffic Control Savings and Removal of Mulch	\$ (5,560)
Obligations	CO #08	Slope Protection Under Bear Creek Bridge	\$ 167,338
atic	CO #09	Temporary Relocation of Overhead Lines	\$ 7,227
ig	CO #10	Bridge Drain Outfall Revision and Bicycle Detour Plan	\$ 28,229
9	CO #11	Additional Clearing for PEC Transmission Lines	\$ 86,609
	CO #12	Closure Plan / Mitigation for Potential Features 11 and 12	\$ -
	CO #13	Elevation Changes in Retaining Walls 20 and 24	\$ -
	CO #14	Driveway Revision and Spot Mowing	\$ -
	Executed	d Change Orders	\$ 1,377,924
	Change (Orders in Negotiations	\$ 80,193
	Potentia	l Contractual Obligations	\$ 2,095,218
(-)	Total Ob	ligations	\$ 3,553,335
Rer	maining	Project Contingency	\$ 3,966,665



MOPAC Construction



Financial Status September 30, 2018

Ori	ginal Constr	ruction Contract Value:	\$	136,632,100	
	CO#01B	5th & Cesar Chavez SB Reconfig (Construction)		\$593,031	
	CO#05B	FM 2222 Bridge NB Ret Wall Abutment Repair (Construction)		\$850,000	
	CO#07	FM 2222 Exit Storage Lane		\$426,000	
	CO#01B 5th & Cesar Chavez SB Reconfig (Construction) CO#05B FM 2222 Bridge NB Ret Wall Abutment Repair (Construction) CO#07 FM 2222 Exit Storage Lane CO#08C Refuge Area: Added Shoulder Adjustment Sound Wall #1 CO#09 Westover SB Frontage Repairs CO#12 Barrier Rail Opaque Seal CO#17 Bike and Ped Improvements at Far West Blvd Bridge/FM 2222 CO#20 Northern Terminus Sound Wall #3 CO#32 Void of CO#05B, #09, #10, UPRR CO#33 Shared Use Path at US 183 CO#34 Undercrossing Fire Protection CO#35 TXDOT Duct Bank Interference CO#36 Non-Compliant Existing Illumination CO#37 NB Pavement Cross Slope and Profile Corrections CO#38 SB Pavement Cross Slope and Profile Corrections CO#42 NB04, NB08, and Westminster Wall Revisions Total of Others Less than \$300,000 (21) Cuted Change Orders Issed Construction Contract Value Inge Orders under Negotiation Partial Construction Contract Value Inge Orders under Negotiation Partial Construction Contract Value Inge Orders Under Negotiation Partial Construction Contract Value With Incentive/Milestone Partial Construction Contract Value With Incentive/Milestone Partial Ch2M for Incentives/Milestones Dount paid CH2M through June 2018 draw (as of 09/30/2018)		\$2,508,548		
			\$450,000		
	CO#12	Barrier Rail Opaque Seal		\$542,419	
ers	CO#01B 5th & Cesar Chavez SB Reconfig (Construction) CO#05B FM 2222 Bridge NB Ret Wall Abutment Repair (Construction CO#07 FM 2222 Exit Storage Lane CO#08C Refuge Area: Added Shoulder Adjustment Sound Wall #1 CO#09 Westover SB Frontage Repairs CO#12 Barrier Rail Opaque Seal CO#17 Bike and Ped Improvements at Far West Blvd Bridge/FM 22 CO#10 Northern Terminus Sound Wall #3 CO#32 Void of CO#05B, #09, #10, UPRR CO#33 Shared Use Path at US 183 CO#34 Undercrossing Fire Protection CO#35 TXDOT Duct Bank Interference CO#36 Non-Compliant Existing Illumination CO#37 NB Pavement Cross Slope and Profile Corrections CO#38 SB Pavement Cross Slope and Profile Corrections CO#42 NB04, NB08, and Westminster Wall Revisions Total of Others Less than \$300,000 (21) cuted Change Orders rised Construction Contract Value Inge Orders under Negotiation ential Construction Contract Value ential Construction Contract Value with Incentive/Milestone ential Ch2M for Incentives/Milestones ount paid CH2M through June 2018 draw (as of 09/30/2018) essed Liquidated Damages			\$971,889	
Ord	CO#01B 5th & Cesar Chavez SB Reconfig (Construction) CO#05B FM 2222 Bridge NB Ret Wall Abutment Repair (Construction) CO#07 FM 2222 Exit Storage Lane CO#08C Refuge Area: Added Shoulder Adjustment Sound Wall #1 CO#09 Westover SB Frontage Repairs CO#12 Barrier Rail Opaque Seal CO#17 Bike and Ped Improvements at Far West Blvd Bridge/FM 222: CO#20 Northern Terminus Sound Wall #3 CO#32 Void of CO#05B, #09, #10, UPRR CO#33 Shared Use Path at US 183 CO#34 Undercrossing Fire Protection CO#35 TXDOT Duct Bank Interference CO#36 Non-Compliant Existing Illumination CO#37 NB Pavement Cross Slope and Profile Corrections CO#38 SB Pavement Cross Slope and Profile Corrections CO#42 NB04, NB08, and Westminster Wall Revisions Total of Others Less than \$300,000 (21) cuted Change Orders rised Construction Contract Value ential Construction Contract Value ential Construction Contract Value ential Construction Contract Value with Incentive/Milestone ential CH2M for Incentives/Milestones ount paid CH2M through June 2018 draw (as of 09/30/2018) essed Liquidated Damages			(\$1,210,540)	
) Se	CO#32	Void of CO#05B, #09, #10, UPRR		(\$1,501,437)	
Change Orders	CO#05B FM 2222 Bridge NB Ret Wall Abutment Repair (Construction CO#07 FM 2222 Exit Storage Lane CO#08C Refuge Area: Added Shoulder Adjustment Sound Wall #1 CO#09 Westover SB Frontage Repairs CO#12 Barrier Rail Opaque Seal CO#17 Bike and Ped Improvements at Far West Blvd Bridge/FM 2 CO#20 Northern Terminus Sound Wall #3 CO#32 Void of CO#05B, #09, #10, UPRR CO#33 Shared Use Path at US 183 CO#34 Undercrossing Fire Protection CO#35 TxDOT Duct Bank Interference CO#36 Non-Compliant Existing Illumination CO#37 NB Pavement Cross Slope and Profile Corrections CO#38 SB Pavement Cross Slope and Profile Corrections NB04, NB08, and Westminster Wall Revisions			(\$1,000,000)	
Chi	CO#34	Undercrossing Fire Protection		\$1,412,574	Σ
	CO#35	TxDOT Duct Bank Interference		\$1,357,196	\$11.7
	CO#36	Non-Compliant Existing Illumination		\$2,226,189	= pa
	CO#37	NB Pavement Cross Slope and Profile Corrections		\$3,635,477	Approved = \$11.7M
	CO#38	SB Pavement Cross Slope and Profile Corrections		\$3,100,298	Ар
	CO#42	NB04, NB08, and Westminster Wall Revisions		(\$402,964)	
		Total of Others Less than \$300,000 (21)		\$1,572,258	
Exe	cuted Chan	ge Orders	\$	15,530,938	
Rev	ised Constr	uction Contract Value	\$	152,163,038	
Cha	nge Orders	under Negotiation	\$	3,268,266	
Pot	ential Cons	truction Contract Value	\$	155,431,304	
Ince	entive/Mile	stone	\$	21,500,000	
Pot	ential Cons	truction Contract Value with Incentive/Milestone	\$	176,931,304	
<u>-</u>					
Am	ount paid C	H2M for Incentives/Milestones	\$	(16,825,210)	
Am	ount paid C	H2M through June 2018 draw (as of 09/30/2018)	\$	(122,243,668)	
Ass	essed Liqui	dated Damages	\$	(20,000,000)	
Pot	ential Amo	unt Payable to CH2M	\$	17,862,427	



Monthly Newsletter - September 2018

Performance

As of September 30, 2018

Current Invested Balance \$6,458,418,968.50 Weighted Average Maturity (1) 43 Days Weighted Average Maturity (2) 107 Days 0.999935 Net Asset Value **Total Number of Participants** 883 Management Fee on Invested Balance 0.06%* Interest Distributed \$11,223,374.86 Management Fee Collected \$327,074.35 7.21% % of Portfolio Invested Beyond 1 Year Standard & Poor's Current Rating AAAm

Rates reflect historical information and are not an indication of future performance.

September Averages

Average Invested Balance \$6,632,102,602.16

Average Monthly Yield, on a simple basis 1.9995%

Average Weighted Average Maturity (1)* 30 Days

Average Weighted Average Maturity (2)* 96 Days

Definition of Weighted Average Maturity (1) & (2)

- (1) This weighted average maturity calculation uses the SEC Rule 2a-7 definition for stated maturity for any floating rate instrument held in the portfolio to determine the weighted average maturity for the pool. This Rule specifies that a variable rate instrument to be paid in 397 calendar days or less shall be deemed to have a maturity equal to the period remaining until the next readjustment of the interest rate.
- (2) This weighted average maturity calculation uses the final maturity of any floating rate instruments held in the portfolio to calculate the weighted average maturity for the pool.
 - * The maximum management fee authorized for the TexSTAR Cash Reserve Fund is 12 basis points. This fee may be waived in full or in part in the discretion of the TexSTAR co-administrators at any time as provided for in the TexSTAR Information Statement.

New Participants

We would like to welcome the following entities who joined the TexSTAR program in September:

- ★ City of Krugerville
- ★ Krugerville Economic Development Corp
- ★ Krugerville Community Development Corp
- ★ Lago Mar Development Authority

Holiday Reminder

In observance of **Columbus Day, TexSTAR will be closed on Monday, October 8, 2018.** All ACH transactions initiated on Friday, October 5th, will settle on Tuesday, October 9th. Please plan accordingly for your liquidity needs.

Economic Commentary

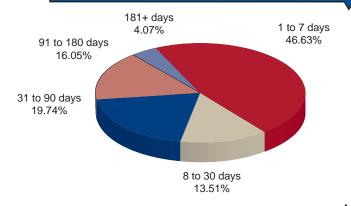
The Federal Reserve (Fed) raised short-term interest rates for a third time this year and signaled it will progress with plans to gradually tighten policy even as central bankers face White House pressure for low borrowing costs and concerns over the trade war with China. As anticipated, the Fed boosted the federal funds rate target range by 25bps to 2.00%-2.25% at its September Federal Open Market Committee (FOMC) meeting. The FOMC statement maintained existing language reflecting the solid economic backdrop in the U.S., roughly balanced risks to the outlook and the appropriateness of further gradual rate hikes. The most interesting change was the reference to the stance of monetary policy, which was previously described as remaining accommodative, but has been subsequently removed. This change further distances the Fed from the extraordinarily easy policy and explicit forward guidance used at the zero lower bound. The median interest rate forecast "dot plot" was largely unchanged, telegraphing one more rate hike in 2018, three in 2019 and one in 2020. The description of the economy was upbeat and growth projections were modestly upgraded. Both the inflation and unemployment forecasts were mostly unchanged from the June meeting.

Our base case scenario remains above trend growth although escalating trade battles could depress business confidence and tighten financial conditions. The probability of recession is still low. Fiscal stimulus in the U.S., a well-capitalized global banking system, strong U.S. consumer balance sheets and central banks that are overly cautious in restoring normality to the system are on the growing laundry list of reasons not to expect a recession any time soon. While the U.S. yield curve has flattened, which has historically been a reasonable indicator of approaching recession, we believe the monetary distortions present in this cycle are a meaningful difference accentuating curve flattening. We will see how the next couple quarters play out for the curve as quantitative easing (QE) gives way to quantitative tightening (QT) and the tax reform incentive for U.S. plans to contribute to their pension funds ends. This is the quarter we have all been waiting for: QE becomes QT, U.S. fiscal stimulus accelerates, Treasury supply mushrooms, Brexit is a reality, and trade wars loom. There will be increased volatility. There will be markets that become overbought or oversold and the opportunity to take advantage of these shifts in investor sentiment as they arise.

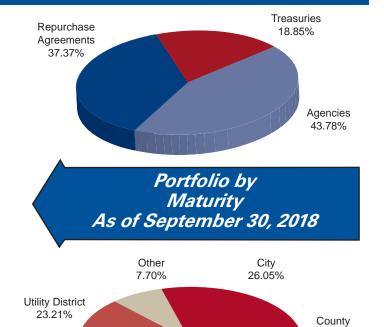
This information is an excerpt from an economic report dated September 2018 provided to TaxSTAR by JP Morgan Asset Management, Inc., the investment manager of the TexSTAR pool.

Information at a Glance





Distribution of Participants by Type As of September 30, 2018



6.12%

Health Care

3.06%

Higher

Education

2.83%

Historical Program Information

School District

31.03%

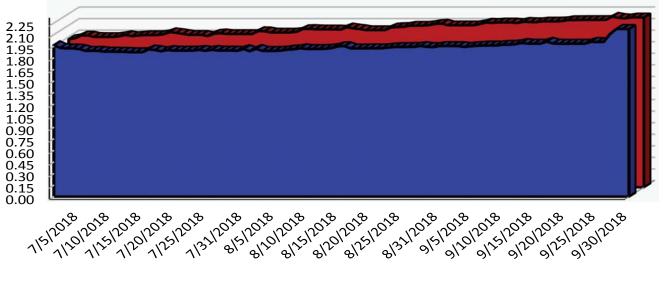
Month	Average Rate	Book Value	Market Value	Net Asset Value	WAM (1)*	WAM (2)*	Number of Participants
Sep 18	1.9995%	\$6.458.418.968.50	\$6,458,002,746.78	0.999935	30	96	883
Aug 18	1.9225%	6,701,017,159.16	6,701,228,119.73	0.999971	24	91	879
Jul 18	1.8965%	6.837.425.331.68	6.837.427.966.67	1.000000	19	84	877
Jun 18	1.8300%	6,250,002,595.51	6,250,027,195.61	0.999991	26	99	874
May 18	1.7258%	6,489,773,533.02	6,489,474,005.73	0.999953	29	106	868
Apr 18	1.6304%	6,358,425,417.53	6,358,101,312.82	0.999949	18	99	861
Mar 18	1.4995%	6,461,363,510.56	6,460,804,379.93	0.999892	28	105	857
Feb 18	1.3518%	7,130,310,070.00	7,129,718,573.04	0.999917	28	97	854
Jan 18	1.2900%	7,090,345,755.93	7,090,199,741.00	0.999979	31	83	853
Dec 17	1.1762%	6,518,450,917.63	6,518,448,483.33	0.999984	36	82	853
Nov 17	1.0695%	6,157,485,042.89	6,157,068,439.39	0.999932	38	90	853
Oct 17	1.0482%	5,848,642,382.89	5.848.708.234.12	1.000011	38	96	852

Portfolio Asset Summary as of September 30, 2018

	Book Value		Market Value	
Uninvested Balance	\$ 435.41	9	435.41	
Accrual of Interest Income	4,382,010.46		4,382,010.46	
Interest and Management Fees Payable	(11,238,824.85)		(11,238,824.85)	
Payable for Investment Purchased	0.00		0.00	
Repurchase Agreement	2,415,928,999.71		2,415,928,999.71	
Government Securities	4,049,346,347.77		4,048,930,126.05	

Total \$ 6,458,418,968.50 \$ 6,458,002,746.78

TexSTAR versus 90-Day Treasury Bill



■ TexSTAR Rate ■ 90 Day T-BILL Rate

This material is for information purposes only. This information does not represent an offer to buy or sell a security. The above rate information is obtained from sources that are believed to be reliable; however, its accuracy or completeness may be subject to change. The TexSTAR management fee may be waived in full or in part at the discretion of the TexSTAR coadministrators and the TexSTAR rate for the period shown reflects waiver of fees. This table represents historical investment performance/return to the customer, net of fees, and is not an indication of future performance. An investment in the security is not insured or guaranteed by the Federal Deposit Insurance Corporation or any other government agency. Although the issuer seeks to preserve the value of an investment at \$1.00 per share, it is possible to lose money by investing in the security. Information about these and other program details are in the fund's Information Statement which should be read carefully before investing. The yield on the 90-Day Treasury Bill ("T-Bill Yield") is shown for comparative purposes only. When comparing the investment returns of the TexSTAR pool to the T-Bill Yield, you should know that the TexSTAR pool consist of allocations of specific diversified securities as detailed in the respective Information Statements. The T-Bill Yield is taken from Bloomberg Finance L.P. and represents the daily closing yield on the then current 90-day T-Bill. The TexSTAR yield is calculated in accordance with regulations governing the registration of open-end management investment companies under the Investment Company Act of 1940 as promulgated from time to time by the federal Securities and Exchange Commission.

Daily Summary for September 2018

Date	Mny Mkt Fund Equiv. [SEC Std.]	Daily Allocation Factor	TexSTAR Invested Balance	Market Value Per Share	WAM Days (1)*	WAM Days (2)*
9/1/2018	1.9518%	0.000053473	\$6,701,017,159.16	0.999971	19	87
9/2/2018	1.9518%	0.000053473	\$6,701,017,159.16	0.999971	19	87
9/3/2018	1.9518%	0.000053473	\$6,701,017,159.16	0.999971	19	87
9/4/2018	1.9402%	0.000053157	\$6,665,047,970.37	0.999967	24	90
9/5/2018	1.9494%	0.000053407	\$6,547,923,835.44	0.999959	27	94
9/6/2018	1.9549%	0.000053558	\$6,563,754,526.50	0.999963	27	97
9/7/2018	1.9593%	0.000053680	\$6,544,637,641.90	0.999955	26	95
9/8/2018	1.9593%	0.000053680	\$6,544,637,641.90	0.999955	26	95
9/9/2018	1.9593%	0.000053680	\$6,544,637,641.90	0.999955	26	95
9/10/2018	1.9686%	0.000053934	\$6,534,005,098.49	0.999942	29	97
9/11/2018	1.9692%	0.000053950	\$6,587,820,254.83	0.999946	30	94
9/12/2018	1.9752%	0.000054114	\$6,667,204,607.42	0.999950	31	95
9/13/2018	1.9920%	0.000054576	\$6,713,789,818.43	0.999949	34	99
9/14/2018	1.9829%	0.000054325	\$6,737,988,513.29	0.999946	32	97
9/15/2018	1.9829%	0.000054325	\$6,737,988,513.29	0.999946	32	97
9/16/2018	1.9829%	0.000054325	\$6,737,988,513.29	0.999946	32	97
9/17/2018	2.0091%	0.000055045	\$6,762,492,185.16	0.999942	32	96
9/18/2018	1.9858%	0.000054406	\$6,821,445,871.11	0.999938	31	95
9/19/2018	1.9820%	0.000054302	\$6,716,906,933.52	0.999932	31	96
9/20/2018	1.9813%	0.000054282	\$6,697,624,013.26	0.999924	31	95
9/21/2018	1.9829%	0.000054327	\$6,665,160,728.16	0.999915	30	94
9/22/2018	1.9829%	0.000054327	\$6,665,160,728.16	0.999915	30	94
9/23/2018	1.9829%	0.000054327	\$6,665,160,728.16	0.999915	30	94
9/24/2018	2.0069%	0.000054983	\$6,631,036,905.28	0.999913	30	94
9/25/2018	2.0039%	0.000054901	\$6,587,166,063.01	0.999920	32	97
9/26/2018	2.0057%	0.000054951	\$6,604,208,386.78	0.999926	32	96
9/27/2018	2.1084%	0.000057765	\$6,540,982,562.07	0.999730	42	104
9/28/2018	2.1735%	0.000059547	\$6,458,418,968.50	0.999935	43	107
9/29/2018	2.1735%	0.000059547	\$6,458,418,968.50	0.999935	43	107
9/30/2018	2.1735%	0.000059547	\$6,458,418,968.50	0.999935	43	107
Average	1.9995%	0.000054780	\$6,632,102,602.16		30	96



TexSTAR Board Members

William Chapman Central Texas Regional Mobility Authority Governing Board President Nell Lange City of Frisco Governing Board Vice President Eric Cannon City of Allen Governing Board Treasurer David Medanich Hilltop Securities Governing Board Secretary Jennifer Novak J.P. Morgan Asset Management Governing Board Asst. Sec./Treas. Monte Mercer North Central TX Council of Government Advisory Board Becky Brooks City of Grand Prairie Advisory Board Austin ISD Nicole Conley Advisory Board David Pate Richardson ISD Advisory Board James Mauldin University of North Texas System Advisory Board Ron Whitehead Qualified Non-Participant Advisory Board

For more information contact TexSTAR Participant Services ★ 1-800-839-7827 ★ www.texstar.org 1201 Elm Street, Suite 3500, Dallas, TX 75270







October 31, 2018 AGENDA ITEM #7

Consider and take action to authorize the Authority's staff and consultants to take such actions as may be necessary to apply for and negotiate the terms of a loan agreement with the United States Department of Transportation to refinance certain debt obligations relating to the 290 East Phase III Project

Strategic Plan Relevance: Regional Mobility

Department: Finance

Contact: Bill Chapman, Chief Financial Officer

Associated Costs: N/A

Funding Source: System Revenues

Action Requested: Consider and act on draft resolution

Summary:

On July 25, 2018 the board adopted Resolution 18-038 (the "Resolution") authorizing the issuance of System revenue obligations to finance the design and construction of two 290E direct connectors to SH 130, including the issuance, sale and delivery of Central Texas Regional Mobility Authority Senior Lien Revenue Bonds, Series 2018 (the "Bonds"), and Subordinate Lien Revenue Bond Anticipation Notes, Series 2018 (the "BANs"). The Bonds and the BANs were marketed and sold on October 24th and are expected to be delivered on November 5th.

The BANs have a maturity date of January 1, 2022 and, as provided in the Resolution, are expected to be refinanced by long-term revenue bonds upon substantial completion of the project.

The proposed resolution authorizes the Authority's staff and consultants to apply for and negotiate the terms of a loan agreement with the United States Department of Transportation to refinance the BANs.

Backup Provided: Draft Resolution

GENERAL MEETING OF THE BOARD OF DIRECTORS OF THE CENTRAL TEXAS REGIONAL MOBILITY AUTHORITY

RESOLUTION 18-0XX

AUTHORIZING THE APPLICATION FOR AND NEGOTIATION OF A LOAN AGREEMENT WITH THE UNITED STATES DEPARTMENT OF TRANSPORTATION TO REFINANCE CERTAIN DEBT OBLIGATIONS RELATING TO THE 290 EAST PHASE III PROJECT

WHEREAS, pursuant to Chapter 370, Texas Transportation Code, as amended (the "Act"), the Central Texas Regional Mobility Authority (the "Authority"), is authorized to: (i) study, evaluate, design, finance, acquire, construct, maintain, repair and operate transportation projects (as defined in the Act), individually or as a system (as defined in the Act); (ii) impose tolls, fees, fares or other charges for the use of each of its transportation projects and the different parts or sections of each of its transportation projects; (iii) borrow money from and enter into loan agreements or other arrangements with any public or private entity for any purpose authorized by the Act, including the design, engineering and construction of a transportation project, and (iv) pledge all or any part of its revenues and any other funds available to the Authority to the payment of any obligations of the Authority under agreements authorized by the Act; and

WHEREAS, the Authority has previously authorized, sold, and expects to deliver its Senior Lien Revenue Bonds, Series 2018 (the "Bonds"), and Subordinate Lien Revenue Bond Anticipation Notes, Series 2018 (the "BANs") for the purpose of financing the costs of the 290 East Phase III Project; and

WHEREAS, the BANs have a maturity date of January 1, 2022 and, as provided in the resolution authorizing the issuance of the BANs, are expected to be refinanced by long-term revenue bonds upon substantial completion of the 290 East Phase III Project; and

WHEREAS, the Board has determined to authorize the application for and negotiation of a loan agreement with the United States Department of Transportation to refinance the BANs; and

WHEREAS, it is hereby found and determined that the meeting at which this Resolution is approved is open to the public and public notice of the time, place and subject matter of the public business to be considered and acted upon at said meeting, including this Resolution, was given, all as required by the applicable provisions of Chapter 551, Texas Government Code, as amended;

NOW, THEREFORE, BE IT RESOLVED BY THE BOARD OF DIRECTORS OF THE CENTRAL TEXAS REGIONAL MOBILITY AUTHORITY THAT:

- Section 1. <u>Findings</u>. The findings and determinations contained in the preambles hereof are hereby incorporated herein for all purposes as if set forth herein in their entirety.
- Section .2 <u>Authorization</u>. The Board hereby authorizes the Authority's staff and consultants to take such actions as may be necessary to apply for and negotiate the terms of a loan agreement with the United

States Department of Transportation to refinance the BANs. The final terms and provisions of such loan agreement will be subject to approval by the Board.

Section 3. Further Actions. The Chairman, Vice Chairman, Secretary and Treasurer of the Board, and the Executive Director, the Chief Financial Officer and the Controller of the Authority and all other staff of the Authority, and its professional consultants, are hereby authorized and directed to take any and all actions and to execute and deliver any and all instruments and documents as may be necessary or desirable to carry out and effectuate the purposes of this Resolution. All actions taken by such persons prior to the date of this Resolution for such purposes are hereby ratified and affirmed.

Adopted by the Board of Directors of the Central Texas Regional Mobility Authority on the 31st day of October 2018.

Submitted and reviewed by:	Approved:				
Geoffrey Petrov, General Counsel	Ray A. Wilkerson Chairman, Board of Directors				



October 31, 2018 AGENDA ITEM #8

Discuss and consider modifying the annual toll rate escalation becoming effective on January 1, 2019

Strategic Plan Relevance: Deliver on commitments to our customers and our

investors

Department: Finance

Contact: Bill Chapman, Chief Financial Officer

Associated Costs: N/A

Funding Source: Toll Revenues

Action Requested: Consider and take such action as necessary

Summary:

Section 301.003 of the Policy Code provides that, each October, Mobility Authority staff must calculate a percentage increase in toll rates charged on non-variable rate Mobility Authority toll facilities using the formula established by that section. The formula is based on changes to the most recently published non-revised index of Consumer Prices for All Urban Consumers (CPI-U) before seasonal adjustment, as published by the Bureau of Labor Statistics of the U.S. Department of Labor. Each year, this Toll Rate Escalation Percentage is reported to the Board.

The Toll Rate Escalation Percentage calculated based on the September 2018 CPI-U is 2.27%. This percentage increase in toll rates will automatically become effective on January 1, 2019 unless the Board affirmatively votes to modify the percentage. If the percentage is not modified, this increase will result in an additional \$0.01 to \$0.03 toll charged at each gantry for a customer in a two-axle vehicle who uses a TxTAG or other transponder account.

Backup Provided: January 2019 Toll Rate Calculation 183A, 290E, 71E with CPI

Calculation

TRAFFIC CONSULTANT CERTIFICATION (January 2019 Toll Modification)

The undersigned is a duly authorized officer of Stantec Consulting Services Inc. serving as traffic consultant (the "Traffic Consultant") to the Central Texas Regional Mobility Authority ("Authority") pursuant to that certain Master Trust Indenture, dated as of February 1, 2005, between the Authority and Regions Bank, as successor in trust to JPMorgan Chase Bank, National Association, as Trustee (the "Master Trust Indenture"), relating to the issuance of Obligations thereunder. Any capitalized terms not otherwise defined herein have the respective meaning given to such terms in the Master Trust Indenture.

- In accordance with Section 502 of the Master Trust Indenture, the Authority has provided us the proposed change to the Toll Rate Schedule set forth in Exhibit "A" attached hereto. In our opinion, the adoption of such proposed Toll Rate Schedule set forth in Exhibit "A" will not adversely affect the ability of the Authority to comply with its covenants in this Section 502.
- Our certification herein is based upon our opinion as to Revenues to be derived by the 2. Authority from the ownership and operation of the System (which Revenues include investment and other income not related to Tolls that constitute the Revenues of the System as estimated by an Authorized Representative), and a certificate of the Authorized Representative filed with the Trustee, stating the opinion of the Authority as to the amount of Operating Expenses paid or accrued during any pertinent Annual Period, assuming the proposed Toll rate schedule had been in effect during such pertinent Annual Period.

EXECUTED THIS 19th day of October, 2018.

STANTEC CONSULTING SERVICES INC.

By: William Shb Name: William Ihlo

Title: Principal

EXHIBIT A

January 2019 Toll rate Calculation 183A , 290E and 71E $\,$

					CPI t-12	CPI ^t	(CPI ^t -CPI ^{t-12})/CPI ^{t-12}					2	2015	2	2020	
					CPI base	CPI current	CPI			Nev	v Toll	Origin	nal 183A	Origi	nal 183A	
			Cı	urrent	Rate	Rate	Adjustment	C	CPlu		rates		Toll		Toll	
183A				Rate	Sep 2017	Sep 2018	1/1/2019	Inc	rease	1/:	1/2019	Sch	nedule	Scl	hedule	
	Crystal Falls ramps	ETC	\$	0.42	246.819	252.439	2.27697%	\$	0.01	\$	0.43					
	Crystal Falls Main Lane	ETC	\$	1.07	246.819	252.439	2.27697%	\$	0.02	\$	1.09					
	Scottsdale Ramp	ETC	\$	0.60	246.819	252.439	2.27697%	\$	0.01	\$	0.61					
	Park Street mainlane	ETC	\$	1.51	246.819	252.439	2.27697%	\$	0.03	\$	1.54	\$	2.00	\$	2.25	
	Brushy Creek Ramps	ETC	\$	0.60	246.819	252.439	2.27697%	\$	0.01	\$	0.61	\$	0.75	\$	1.00	
	Lakeline Main Lane	ETC	\$	0.56	246.819	252.439	2.27697%	\$	0.01	\$	0.57	\$	0.70	\$	0.90	
Manor																
IVIATIOI	183 Direct Connectors	ETC	\$	0.57	246.819	252.439	2.27697%	Ś	0.01	Ś	0.58					
	Springdale ramps	ETC	\$	0.57	246.819	252.439		-	0.01	-	0.58					
	Giles ramps	ETC	\$	0.57	246.819	252.439			0.01	-	0.58					
	Giles Main Lanes	ETC	\$	1.15	246.819	252.439		-	0.03	-	1.18					
	Harris Branch Parkway ramps	ETC	\$	0.57	246.819	252.439			0.01		0.58					
	Parmer Main Lanes	ETC	\$	0.57	246.819	252.439			0.01		0.58					
71E		ETC	\$	0.89	246.819	252.439	2.27697%	\$	0.02	\$	0.91					
MoPAC ML	minimum toll	ETC	\$	0.25						\$	0.30					
45SW	Opening Toll Rate	ETC	Effective when open through calendar year 2019 \$ 1.00													

301.3 Annual Toll Rate Escalation

(a) The following provisions are fully adopted and made a part of this subchapter and may be incorporated in any Trust Indenture or Supplemental Trust Indenture issued in conjunction with bond financing to be utilized for the financing of the construction and development of projects by the authority (defined terms in these provisions shall be in accordance with the terms and definitions set forth in the Master Trust Indenture and any applicable Supplemental Trust Indenture):

Subject in all instances to the provisions, requirements and restrictions of the Master Indenture, as amended and supplemented from time to time, beginning on October 1, 2012 and on each October 1 thereafter (the "Toll Escalation Determination Date"), a percentage increase in the Toll rates charged on all toll facilities in the Turnpike System will be determined in an amount equal to the Toll Rate Escalation Percentage. The Toll Rate Escalation Percentage, as calculated on each Toll Escalation Determination Date, shall be reported to the board each year at its October board meeting. The percentage increase in the Toll rates shall be effective on the January 1 of the next calendar year, unless at such board meeting the board affirmatively votes to modify the Toll Rate Escalation Percentage. If the board votes to modify the Toll Rate Escalation Percentage, the Toll rate increase to be effective on January 1 of the next calendar year shall be based on the modified Toll Rate Escalation Percentage.

- (b) For purposes of determining the Toll Rate Escalation Percentage, the following capitalized terms shall have the meanings given below:
- (1) "Toll Rate Escalation Percentage" = shall mean a percentage amount equal to [(CPI^t CPI^{t-12})/CPI^{t-12}]. In the event the Toll Rate Escalation Percentage is calculated to equal less than 0%, then the Toll Rate Escalation Percentage shall be deemed to equal 0%.
- (2) "CPI" = the most recently published non-revised index of Consumer Prices for All Urban Consumers (CPI-U) before seasonal adjustment ("CPI"), as published by the Bureau of Labor Statistics of the U.S. Department of Labor ("BLS") prior to the Toll Escalation Determination Date for which such calculation is being made. The CPI is published monthly and the CPI for a particular month is generally released and published during the following month. The CPI is a measure of the average change in consumer prices over time for a fixed market basket of goods and services, including food, clothing, shelter, fuels, transportation, charges for doctors' and dentists' services, and drugs. In calculating the index, price changes for the various items are averaged together with weights that represent their importance in the spending of urban households in the United States. The contents of the market basket of goods and services and the weights assigned to the various items are updated periodically by the BLS to take into account changes in consumer expenditure patterns. The CPI is expressed in relative terms in relation to a time base reference period for which the level is set at 100.0. The base reference period for the CPI is the 1982-1984 average.

- (3) " CPI^{t-12} " = the CPI published by the BLS in the month that is 12 months prior to the month used to established CPI^{t} .
- (4) If the CPI is discontinued or substantially altered, as determined in the sole discretion of the authority, the authority will determine an appropriate substitute index or, if no such substitute index is able to be determined, the authority reserves the right to modify its obligations under this section.

301.4 Exemption from Toll

- (a) The operator or the registered owner of a vehicle operated on an authority toll facility is required to pay the toll established by this subchapter unless the vehicle is exempted by state law or by this section.
- (b) An authorized emergency vehicle defined by Section 541.201, Transportation Code, is exempt from paying a toll to use an authority toll facility under Section 370.177, Transportation Code.
- (c) A state or federal military vehicle is exempt from paying a toll to use an authority toll facility under Section 362.901, Transportation Code.
- (d) Under Section 370.177(a-1), Transportation Code, and to facilitate a multi-modal transportation system that ensures safe and efficient travel for all individuals in central Texas, a vehicle used exclusively to provide transportation to a member of the public under a transit program established and managed by the Capital Metropolitan Transportation Authority or the Capital Area Rural Transportation System is exempt from paying a toll to use an authority toll facility.
- (e) The authority will create technical procedures to implement the toll exemptions described and established by this section.

301.5 Discounts and Incentives

- (a) A primary objective of the authority's marketing and public information program is to encourage enrollment of as many customers as possible in interoperable transponder programs. Transponder programs that are interoperable with the authority's facilities currently include the Texas Department of Transportation's TxTag; the North Texas Tollway Authority's TollTag; and the Harris County Toll Road Authority's EZ TAG. The board will determine appropriate introductory and marketing activities on a project-by-project basis by separate resolution, which may include, but not be limited to, those described in subsection (b).
- (b) During the initial start-up phase of tolling on a particular project, incentives to customers may be offered depending on the level of toll tag enrollment, such as the following discounts and incentives:



October 31, 2018 AGENDA ITEM #9

Approve a toll rate for the SH 45SW Project

Strategic Plan Relevance: Regional Mobility

Department: Finance

Contact: Bill Chapman, Chief Financial Officer

Associated Costs: N/A

Funding Source: N/A

Action Requested: Consider and act on draft resolution

Summary:

SH 45SW Toll Road is scheduled to open in early 2019.

This item establishes tolls consistent with the tolls projected in the in the SH 45SW Toll Road Traffic and Revenue Forecasts dated October 19, 2018. Upon opening, the toll for a passenger car (two axle) vehicle with a TxTAG or other transponder account will be \$1.00. Tolls for a vehicle with more than two axles are calculated using the existing formula: two-axle toll rate multiplied by (n-1), where "n" equals the number of axles on the vehicle.

The approved SH 45SW Toll Rates will be published on the Mobility Authority website.

Backup provided: Proposed toll rate

Draft Resolution

GENERAL MEETING OF THE BOARD OF DIRECTORS OF THE CENTRAL TEXAS REGIONAL MOBILITY AUTHORITY

RESOLUTION NO. 18-0XX

ADOPTING TOLL RATES FOR THE SH 45SW TOLL PROJECT

WHEREAS, the SH 45SW Toll Project Traffic Revenue Forecasts dated October 19, 2018 identified a proposed toll schedule for transponder customers using the SH 45SW Toll Road when that project is completed and open to traffic; and

WHEREAS, the SH 45SW Toll Road will be open to traffic in early 2019; and

WHEREAS, the Executive Director recommends that the Board approve and adopt tolls for the SH 45SW Toll Road that are consistent with the tolls identified in the SH 45SW Toll Project Traffic Revenue Forecasts dated October 19, 2018.

NOW THEREFORE, BE IT RESOLVED, that the Board hereby adopts the tolls identified in the SH 45SW Toll Project Traffic Revenue Forecasts dated October 19, 2018 which is attached hereto as Exhibit A.

Adopted by the Board of Directors of the Central Texas Regional Mobility Authority on the 31st day of October 2018.

Submitted and reviewed by:	Approved:				
Geoffrey Petrov, General Counsel	Ray A. Wilkerson Chairman, Board of Directors				

Exhibit A

TRAFFIC CONSULTANT CERTIFICATION (January 2019 Toll Modification)

The undersigned is a duly authorized officer of Stantec Consulting Services Inc. serving as traffic consultant (the "Traffic Consultant") to the Central Texas Regional Mobility Authority ("Authority") pursuant to that certain Master Trust Indenture, dated as of February 1, 2005, between the Authority and Regions Bank, as successor in trust to JPMorgan Chase Bank, National Association, as Trustee (the "Master Trust Indenture"), relating to the issuance of Obligations thereunder. Any capitalized terms not otherwise defined herein have the respective meaning given to such terms in the Master Trust Indenture.

- In accordance with Section 502 of the Master Trust Indenture, the Authority has provided us the proposed change to the Toll Rate Schedule set forth in Exhibit "A" attached hereto. In our opinion, the adoption of such proposed Toll Rate Schedule set forth in Exhibit "A" will not adversely affect the ability of the Authority to comply with its covenants in this Section 502.
- Our certification herein is based upon our opinion as to Revenues to be derived by the 2. Authority from the ownership and operation of the System (which Revenues include investment and other income not related to Tolls that constitute the Revenues of the System as estimated by an Authorized Representative), and a certificate of the Authorized Representative filed with the Trustee, stating the opinion of the Authority as to the amount of Operating Expenses paid or accrued during any pertinent Annual Period, assuming the proposed Toll rate schedule had been in effect during such pertinent Annual Period.

EXECUTED THIS 19th day of October, 2018.

STANTEC CONSULTING SERVICES INC.

By: William Shb Name: William Ihlo

Title: Principal

EXHIBIT A

January 2019 Toll rate Calculation 183A , 290E and 71E $\,$

					CPI t-12	CPI ^t	(CPI ^t -CPI ^{t-12})/CPI ^{t-12}					2	2015	2	2020	
					CPI base	CPI current	CPI			Nev	v Toll	Origin	nal 183A	Origi	nal 183A	
			Cı	urrent	Rate	Rate	Adjustment	C	CPlu		rates		Toll		Toll	
183A				Rate	Sep 2017	Sep 2018	1/1/2019	Inc	rease	1/:	1/2019	Sch	nedule	Scl	hedule	
	Crystal Falls ramps	ETC	\$	0.42	246.819	252.439	2.27697%	\$	0.01	\$	0.43					
	Crystal Falls Main Lane	ETC	\$	1.07	246.819	252.439	2.27697%	\$	0.02	\$	1.09					
	Scottsdale Ramp	ETC	\$	0.60	246.819	252.439	2.27697%	\$	0.01	\$	0.61					
	Park Street mainlane	ETC	\$	1.51	246.819	252.439	2.27697%	\$	0.03	\$	1.54	\$	2.00	\$	2.25	
	Brushy Creek Ramps	ETC	\$	0.60	246.819	252.439	2.27697%	\$	0.01	\$	0.61	\$	0.75	\$	1.00	
	Lakeline Main Lane	ETC	\$	0.56	246.819	252.439	2.27697%	\$	0.01	\$	0.57	\$	0.70	\$	0.90	
Manor																
IVIATIOI	183 Direct Connectors	ETC	\$	0.57	246.819	252.439	2.27697%	Ś	0.01	Ś	0.58					
	Springdale ramps	ETC	\$	0.57	246.819	252.439		-	0.01	-	0.58					
	Giles ramps	ETC	\$	0.57	246.819	252.439			0.01	-	0.58					
	Giles Main Lanes	ETC	\$	1.15	246.819	252.439		-	0.03	-	1.18					
	Harris Branch Parkway ramps	ETC	\$	0.57	246.819	252.439			0.01		0.58					
	Parmer Main Lanes	ETC	\$	0.57	246.819	252.439			0.01		0.58					
71E		ETC	\$	0.89	246.819	252.439	2.27697%	\$	0.02	\$	0.91					
MoPAC ML	minimum toll	ETC	\$	0.25						\$	0.30					
45SW	Opening Toll Rate	ETC	Effective when open through calendar year 2019 \$ 1.00													



October 31, 2018 AGENDA ITEM #10

Amend Mobility Authority Policy Code Chapter 3, Articles 1 & 2

Strategic Plan Relevance: Regional Mobility

Department: Operations

Contact: Tracie Brown, Director of Operations

Associated Costs: N/A

Funding Source: Operations Budget

Action Requested: Consider and act on draft resolution

Summary:

Staff proposes amendments to the Mobility Authority Policy Code to codify recent Board actions; clarify language where needed; and update the code to reflect certain operational elements. In particular, the amendment to Section 301.2 would change the toll rate escalation for the MoPac Express Lanes. The affected sections and proposed amendments are as follows:

- Section 301.2, Toll Rates amended to adjust the minimum toll rate annually by \$0.05 per segment until the minimum toll rate is \$0.50, at which point the minimum toll rate per segment will be adjusted annually in accordance with the methodology for toll rate escalation provided in Section 301.3.
- Section 301.4, Exemption from Toll amended to add a new exemption for participants of the qualified veterans discount program.
- Section 301.5, Discounts and Incentives amended to remove references to specific transponder products and indicate instead that accepted interoperable transponders are listed on the Mobility Authority's website.
- Section 301.7, Transponder Billing amended to recognize that while the Mobility Authority does not issue transponders, it is offered as a form of payment. Additional edits clarify that interoperable transponders are now available outside of Customer Service Centers.

- Section 301.8, Unauthorized Use of Transponder deleted since the Mobility Authority does not issue transponders and the authorized use of each interoperable transponder is regulated and enforced by each respective transponder issuer.
- Section 301.9, Video Billing amended to be consistent with the new Pay By Mail program approved by the Board.
- Section 301.10, Establishment of Administrative Fees for Unpaid Tolls amended to be consistent with the new Pay By Mail program approved by the Board.
- Section 301.11, Customer Service and Violation Enforcement Policies amended to add "Enforcement" to section title; include additional administrative fees and collection activities as non-payment penalties; and include habitual violator enforcement remedies. The proposed amendments also outline the customer's right to appeal a habitual violator determination and clarify the Board's role in prohibiting the operation of motor vehicles owned or leased by a habitual violator on Mobility Authority toll roads.
- Section 301.0211, Vehicles Prohibited in an Express Lane amended to add a
 prohibition that vehicles weighing more than one ton are not allowed in tolled
 express lanes.

The majority of the proposed amendments are offered to streamline operations where needed and have no financial impact. However, two amendments will have a material impact of the Mobility Authority's revenue:

- 1. MoPac Minimum Toll Rate Increase: A review of August and September 2018 revenue numbers indicate that the nickel increase in the minimum MoPac toll per segment may result in a 1.2% to 1.7% revenue increase.
- 2. Qualified Veterans Discount Program: As presented at the July 2018 board meeting, the qualified veterans discount program is estimated to result in revenue losses of \$1 million (1.4%) of total revenue in calendar year 2018.

Staff recommends approval of the amendments to the Mobility Authority Policy Code as proposed.

Backup Provided: Modified Policy Code language

Presentation
Draft Resolution

GENERAL MEETING OF THE BOARD OF DIRECTORS OF THE CENTRAL TEXAS REGIONAL MOBILITY AUTHORITY

RESOLUTION NO. 18-0XX

AMENDING MOBILITY AUTHORITY POLICY CODE CHAPTER 3, ARTICLES 1 AND 2

WHEREAS, by Resolution No. 12-016 dated February 29, 2012, the Board of Directors adopted the Mobility Authority Policy Code ("Policy Code"); and

WHEREAS, subsequent to its initial adoption, the Board of Directors has amended the Policy Code from time to time in order to modify existing policies and incorporate new policies beneficial to the operation of the Central Texas Regional Mobility Authority ("Mobility Authority"); and

WHEREAS, by Resolution No. 18-039, dated July 25, 2018, the Board of Directors authorized the Executive Director to implement a program to provide free or discounted use of Mobility Authority toll facilities, with certain restrictions, to veteran's eligible under Section 372.053, Transportation Code; and

WHEREAS, by Resolution No. 18-048, dated September 26, 2018, the Board of Directors approved proposed registered account parameters, fees and charges, and a billing schedule for the new Pay By Mail Program and directed the Executive Director to develop and present any revisions to the Mobility Policy Code necessary for the implementation of the Pay By Mail Program; and

WHEREAS, by Resolution No. 18-049, dated September 26, 2018, the Board of Directors adopted a Habitual Violator Policy and approved certain revisions to the Policy Code to allow the use of habitual violator remedies; and

WHEREAS, the Executive Director recommends adjusting the methodology for calculating the minimum toll on the MoPac Express Lanes in order to raise the minimum toll to \$0.50 over a five-year period; and

WHEREAS, in order to improve express lane operations, the Executive Director recommends prohibiting vehicles weighing more than one ton from using a tolled express lane that has variable rate tolls; and

WHEREAS, the Executive Director recommends other non-substantive edits to clarify the intent of certain provisions of the Policy Code, including provisions related to the use of interoperable toll tag transponders; and

WHEREAS, Mobility Authority staff have drafted amendments to the existing Policy Code Chapter 3, Articles 1 & 2 to further codify the aforementioned recent Board actions, adjust the minimum toll rate calculation for the MoPac Express Lanes, prohibit certain vehicles from using

an express lane facility that has variable rate tolls, and incorporate clarifying language which are attached hereto as Exhibit A; and

WHEREAS, the Executive Director recommends that the Board of Directors amend Policy Code, Chapter 3, Articles 1 and 2 as shown in <u>Exhibit A</u>.

NOW, THEREFORE, BE IT RESOLVED that the Board hereby amends Chapter 3, Articles 1 and 2 of the Mobility Authority Policy Code as shown in Exhibit A attached hereto.

Adopted by the Board of Directors of the Central Texas Regional Mobility Authority on the $31^{\rm st}$ day of October 2018.

Submitted and reviewed by:	Approved:					
Geoffrey Petrov, General Counsel	Ray A. Wilkerson					
George Terrov, General Counser	Chairman, Board of Directors					

Exhibit A

Chapter 3: OPERATIONS

Article 1. TOLL POLICIES

Subchapter A. TOLL RATES

301.1 Priority of Bond Documents

Notwithstanding any conflicting provision in this subchapter or in a prior resolution adopting the Toll Policies, the toll rates and schedules promulgated by the authority shall always be sufficient to meet or exceed all covenants and requirements set forth in all applicable bond documents and obligations of the authority. If any conflict arises between the bond documents and this subchapter or a prior resolution adopting the Toll Policies, the covenants and requirements of the bond documents shall control to the extent of such conflict.

301.2 Toll Rates

- (0)(1) The authority shall establish toll rates for each tolled facility operated by the authority. Each toll established by this section is subject to an adjustment on January 1 of each year under the procedure set forth in Sec. 301.003 (Annual Toll Rate Escalation). The executive director is authorized and directed to edit a toll established by this section to update and certify any change to a toll made pursuant to Sec. 301.003.
- (0)(2) The toll charge for each tolled facility operated by the authority shall be published on the authority website.
- (1)(3) The toll charged for use of the MoPac Express Lanes shall be variable in nature. The minimum toll rate will be \$0.25 per Express Lane segment, in 2016 dollars. The minimum toll rate per segment will be adjusted annually in accordance with the methodology for toll rate escalation provided in Section 301.003 by \$0.05 per segment until the minimum toll rate is \$0.50, at which point the minimum toll rate per segment will be adjusted annually in accordance with the methodology for toll rate escalation provided in Section 301.3. There shall be no maximum toll rate. To maximize throughput and maintain free flowing conditions, the toll rate for each MoPac Express Lane segment shall change on a real-time basis based on traffic volumes. When traffic volumes increase, the minimum toll rate shall be increased as much as necessary to prevent the MoPac Express Lane(s) from becoming congested. When traffic volumes decrease, the toll rate shall be reduced to encourage use of the MoPac Express Lane(s). The primary goal of the variable toll rate is to minimize congestion on the MoPac Express Lanes and to encourage more people to ride public transit or join a registered vanpool. Changeable message signs shall be located prior to the entrance of each MoPac Express Lane segment to notify customers of the current toll rate. A customer shall never pay more than the toll rate information shown on the sign located near the vehicle's entry point, but may be charged less. The Mobility Authority may reduce tolls if it determines that operational issues warrant such an adjustment.

301.3 Annual Toll Rate Escalation

- (1) The following provisions are fully adopted and made a part of this subchapter and may be incorporated in any Trust Indenture or Supplemental Trust Indenture issued in conjunction with bond financing to be utilized for the financing of the construction and development of projects by the authority (defined terms in these provisions shall be in accordance with the terms and definitions set forth in the Master Trust Indenture and any applicable Supplemental Trust Indenture):
- (2) Subject in all instances to the provisions, requirements and restrictions of the Master Indenture, as amended and supplemented from time to time, beginning on October 1, 2012 and on each October 1 thereafter (the "Toll Escalation Determination Date"), a percentage increase in the Toll rates charged on all toll facilities in the Turnpike System will be determined in an amount equal to the Toll Rate Escalation Percentage. The Toll Rate Escalation Percentage, as calculated on each Toll Escalation Determination Date, shall be reported to the board each year at its October board meeting. The percentage increase in the Toll rates shall be effective on the January 1 of the next calendar year, unless at such board meeting the board affirmatively votes to modify the Toll Rate Escalation Percentage. If the board votes to modify the Toll Rate Escalation Percentage to be effective on January 1 of the next calendar year shall be based on the modified Toll Rate Escalation Percentage.
- (0)(3) For purposes of determining the Toll Rate Escalation Percentage, the following capitalized terms shall have the meanings given below:
 - (A) "Toll Rate Escalation Percentage" = shall mean a percentage amount equal to [(CPI^t CPI^{t-12})/CPI^{t-12}]. In the event the Toll Rate Escalation Percentage is calculated to equal less than 0%, then the Toll Rate Escalation Percentage shall be deemed to equal 0%.
 - (CPI-U) before seasonal adjustment ("CPI"), as published by the Bureau of Labor Statistics of the U.S. Department of Labor ("BLS") prior to the Toll Escalation Determination Date for which such calculation is being made. The CPI is published monthly and the CPI for a particular month is generally released and published during the following month. The CPI is a measure of the average change in consumer prices over time for a fixed market basket of goods and services, including food, clothing, shelter, fuels, transportation, charges for doctors' and dentists' services, and drugs. In calculating the index, price changes for the various items are averaged together with weights that represent their importance in the spending of urban households in the United States. The contents of the market basket of goods and services and the weights assigned to the various items are updated periodically by the BLS to take into account changes in consumer expenditure patterns. The CPI is expressed in relative terms in relation to a time base reference period for which the level is set at 100.0. The base reference period for the CPI is the 1982-1984 average.

- (C) "CPI^{t-12}" = the CPI published by the BLS in the month that is 12 months prior to the month used to established CPI^t.
- (4) If the CPI is discontinued or substantially altered, as determined in the sole discretion of the authority, the authority will determine an appropriate substitute index or, if no such substitute index is able to be determined, the authority reserves the right to modify its obligations under this section.

301.4 Exemption from Toll

- (0)(1) The operator or the registered owner of a vehicle operated on an authority toll facility is required to pay the toll established by this subchapter unless the vehicle is exempted by state law or by this section.
- (0)(2) An authorized emergency vehicle defined by Section 541.201, Transportation Code, is exempt from paying a toll to use an authority toll facility under Section 370.177, Transportation Code.
- (0)(3) A state or federal military vehicle is exempt from paying a toll to use an authority toll facility under Section 362.901, Transportation Code.
- (4) Through December 31, 2021, recipients of the Congressional Medal of Honor, Legion of Valor and Purple Heart awards as well as Disabled Veterans who are eligible to participate in the Qualified Veterans Toll Discount Program. To be exempt from paying a toll to use the authority's non variable rate toll facilities. To be eligibl, participants must be registered with the authority; the vehicle must be registered with the Texas Department of Motor Vehicles; the vehicle must have a qualifying specialty plate and have it properly displayed; the vehicle must be associated to an electronic toll tag account; and the participating veteran must have no outstanding CTRMA toll violations at the time of the transaction. Participation is limited to one (1) vehicle per qualified veteran. The exemption does not apply to the authority's express lane facilities.
- (0) —Under Section 370.177(a-1), Transportation Code, and to facilitate a multi-modal transportation system that ensures safe and efficient travel for all individuals in central Texas, a vehicle used exclusively to provide transportation to a member of the public under a transit program established and managed by the Capital Metropolitan Transportation Authority or the Capital Area Rural Transportation System is exempt from paying a toll to use an authority toll facility.

<u>(5)</u>

(0)(6) The authority will create technical procedures to implement the toll exemptions described and established by this section.

301.5 Discounts and Incentives

- (1) A primary objective of the authority's marketing and public information program is to encourage enrollment of as many customers as possible in interoperable transponder programs. Transponder programs that are interoperable with the authority's facilities currently include the Texas Department of Transportation's TxTag; the North Texas Tollway Authority's TollTag; and the Harris County Toll Road Authority's EZ TAG. are listed on the authority's website The board will determine appropriate introductory and marketing activities on a project-by-project basis by separate resolution, which may include, but not be limited to, those described in subsection (b)below.
- (0)(2) During the initial start-up phase of tolling on a particular project, incentives to customers may be offered depending on the level of toll tag enrollment, such as the following discounts and incentives:
- (1)(3) The authority may offer incentives with each new toll project that is opened to encourage ridership.
- (2)(4) The authority may offer discounts for transponder users from the toll amount paid by Pay By Mail toll customers.

Subchapter B. TOLL COLLECTIONS

301.6 Purpose

This subchapter establishes practices and operations for toll collection systems on designated controlled-access toll roads operating within the turnpike system, and incorporates provisions of Section 370.177, Transportation Code, regarding failure or refusal to pay turnpike project tolls and related penalties and offenses.

301.7 Transponder Account Billing

The authority offers transponder billing as a payment option for customers that use its toll facilities with an interoperable transponder account. A customer may establish a transponder account by contacting any interoperable agency's Customer Service Center ("CSC"). A transponder is an electronic device that records the presence of a vehicle on a toll road and is usually attached to the windshield of the vehicle. Each CSC transponder issuer that is interoperable with the authority's toll facilities has its own user agreement concerning requirements to open and maintain a transponder account. The authority will maintain a list of transponder programs that are interoperable with the authority's facilities on the authority's website

301.8 Unauthorized Transfer of Transponder

A transponder that is interoperable with the authority's toll facilities is for use with one vehicle per transponder, and should not be transferred to another vehicle once the transponder is attached to

the original vehicle's windshield. Transfer of a transponder to a vehicle other than the original vehicle is against authority policy. If a transponder is transferred to another vehicle in violation of this section, the authority may refuse to recognize an electronic toll transaction incurred with respect to an unauthorized vehicle.

301.10301.8_Video Billing

- (1) The authority offers video billing as <u>a payment option</u> for customers that use the authority's its toll facilities without a transponder account. The authority, through its <u>a Violations Process</u> and Toll Collection Provider third-party vendor (the "Collections Contractor"), will use the license plate information of a vehicle that does not have a valid toll transponder but travels on the authority's toll facilities to determine the registered owner of such a vehicle via an interface with Vehicle Title & Registration database or similar institution.
- (0) The Collections Contractor will send an invoice to the registered owner of the vehicle and accept payment on behalf of the authority. The Collections Contractor will add a \$1.00 handling processing fee for each invoice. The Collections Contractor will retain the additional toll surcharge and handling fee to cover their cost and forward the toll payments to the authority. All toll bills/invoices require payment within 30 days of the date thereof Payment of each invoice is required by the stated due date.

301.11301.9 Establishment of Administrative Fee for Unpaid Tolls

- (0)(1) Section 370.177, Transportation Code, authorizes the assessment and collection of an administrative fee to recover the authority's cost of collecting unpaid tolls. An administrative fee may not exceed \$100.00 per unpaid toll. The authority has determined that such fees may vary depending on how far in the collection process a delinquent account proceeds.
- (2) An administrative fee shall be applied at each phase of non-payment in addition to the unpaid toll. An additional administrative fee shall be imposed upon the filing of a criminal complaint for nonpayment or upon the determination of habitual violator status.
- (3) The administrative fee for each billing phase and enforcement level shall be approved by the authority and published on the authority's website.
- (0) he current administrative fee shall be applied at each phase of the collection process. This means that upon issuance of a notice of non-payment, a \$15.00 administrative fee shall be collected in addition to the unpaid toll and any other fees that are due.
- (0) If payment is not received in connection with the first notice of non-payment, and a second notice of non-payment is sent, an additional \$15.00 administrative fee shall become due. Therefore, full payment of a second notice of non-payment will require payment of \$30.00 in administrative fees, in addition to all other amounts due.

- (0) If payment is not received in connection with either the first or second notice of non-payment, the unpaid account shall be considered for collection, an additional \$30.00 administrative fee shall become due, and the cumulative administrative fee due shall be \$60.00.
- (0)(4) The board recognizes that the amount of the administrative fee should be subject to periodic change when collection costs and associated matters are considered. Therefore, the board delegates the authority to revise the administrative fee, or any aspect thereof, to the executive director, in consultation with the director of operations, and the executive director may revise an administrative fee by written amendment. The executive director shall give notice to the board of any such revision at the next regularly scheduled board meeting after the revision is put into effect.

301.12301.10 Customer Service and Violation Enforcement Policies

- (0)(1) A tolerant and customer-friendly approach will be employed towards customers who use the road without paying the required toll. While it is understood that the objective of the authority is to collect revenue and minimize toll violation abuse, the authority believes that a moderate approach towards customers who did not pay the toll ultimately will allow for a period of adjustment as customers begin using the toll roads, and will create new toll customers for the authority.
- The authority will establish a "Violation Processing Center (VPC)" process where vehicle images captured at the toll collection point and for which no toll was paid will be reviewed and processed according to authority policies and in accordance with the toll enforcement process established by state law. Repeat offenders will be issued notices of nonpayment and will be given the opportunity to make outstanding toll and administrative payments.
- Failure to respond to the established customer contact process and to satisfy outstanding, unpaid toll amounts will-may result in the assessment of administrative fees; additional collection activities; publication of a list of names of the registered owners or lessees of non-paying vehicles; and / or the issuance of citation and prosecution in accordance with state lawcriminal (Class C) misdemeanor charges.
- (4) Customers with 100 or more events of nonpayment within a period of one year and who have received at least two written notices of nonpayment may be considered habitual violators under Chapter 372 of the Texas Transportation Code. An event of non-payment is considered to be one unpaid toll transaction.
- (5) Per Chapter 372 of the Transportation Code, tFollowing a final determination that a registered owner with at least 100 unpaid toll violations within a year is a habitual violator, the authority may report a vehicle owned or leased by a person determined to be a habitual violator to a county tax assessor-collector or the Texas Department of Motor Vehicles in order to cause the denial of a vehicle registration.

- (6) By order of its Board of Directors, the authority may prohibit the operation of a motor vehicle owned or leased by a person determined to be a habitual violator on all authority toll roads,. Vehicles that continue to operate on a toll road after the prohibition are subject to ticketing and impounding.
- (7) Customers have the right to appeal the authority's habitual violator determination. If the authority receives a written request from a potential habitual violator for a hearing not later than thirty (30) days after the habitual violator notice is mailed, then an administrative hearing shall be held. Otherwise, the authority's habitual violator determination shall become final.
- (0)(8) The process for administering the habitual violator program shall be published on the authority website.

301.13301.11 Procedures for Disputing Toll Violations

- (0)(1) A customer may dispute an alleged failure to pay a toll on the authority's web site or by contacting the CSC where a valid transponder account has been established.
- (0)(2) A customer who has contacted a CSC or the authority's collection contractor and has been unable to satisfactorily resolve a dispute regarding a toll violation may submit a written appeal to the authority. Such appeal shall be for the purposes of the customer providing the authority with the information upon which they base their appeal. The authority may or may not determine that there is any merit to such appeal and is not required to undertake any formal proceedings to make such determination.

Article 2. OPERATIONS

301.14301.12 Statement of General Policy

- (1) The mission of the authority is to implement innovative multi-modal transportation solutions that reduce congestion and create transportation choices that enhance quality of life and economic vitality. It is the policy of the authority that all actions shall be based on achieving the highest degree of regional mobility and transportation safety while encouraging economic development and enhancing the quality of life.
- (0)(2) Pursuant to Section 370.033(a)(12), Transportation Code, this article adopts and establishes rules for the use of the authority's transportation projects. These provisions are in addition to and an enhancement of the provisions of Subtitle C, Title 7, Transportation Code (the "Statutory Rules of the Road"). The authority expressly adopts these provisions and those set forth in the Statutory Rules of the Road. To the extent any conflict arises between the provisions hereof and the Statutory Rules of the Road that cannot be overcome through any reasonable consideration of both, the Statutory Rules of the Road shall control.

301.15301.13 Definitions

The following words and terms, when used in these policies, shall have the following meanings, unless the context clearly indicates otherwise:

- (1) Median: the area between traffic lanes for the purpose of separating traffic
- (2) Toll Plaza: The area where tolls are collected
- (3) Toll Gantry: A structural frame installed over tolled roadways and/or ramps supporting electronic toll collection systems.

(4)(3)

301.16301.14 Speed Limits

- (a) Subchapter H, Chapter 545, Transportation Code, "Speed Restrictions," governs speeds on highways in the State of Texas. The authority has the authority to alter prima facie speed limits on its toll roads, provided the Procedures for Establishing Speed Zones are followed.
- (b) Guidelines established by Texas Department of Transportation Procedures for Establishing Speed Zones, current edition, will be used in conducting Speed Zone Studies and establishing Speed Limits on authority operated toll roads. The data collected during the Speed Zone Studies are analyzed to determine the 85th Percentile Speed. The 85th Percentile Speed is the speed at which 85% of the traffic at a specific test site is traveling at or slower. The 85th Percentile Speed will be the basis for how the posted speed limit is determined.
- (c) Maximum speeds within construction, transitional or reduced speed zones or during any period of adverse atmospheric or weather conditions shall be in accordance with signs displayed for such zones. All regulatory and zoning signs displayed on authority operated toll roads shall be obeyed.
- (d) Regulatory signs for toll plaza speed zones shall be placed in advance of, at the beginning, and at the end of the defined speed zone. All regulatory signs displayed at the toll plaza shall be obeyed.
- (e) Motor vehicles shall not be driven in excess of the mechanical limits of vehicles or tires. If traffic, weather, pavement or other conditions render the maximum allowable speed hazardous, the speed of motor vehicles shall be reduced consistent with such conditions.

301.17301.15 Speed Limits for Specific Roadways

- (a) The maximum speed of a motor vehicle on the main tolled lanes of the 183A Turnpike is limited to 75 miles per hour except within construction, transitional, or reduced speed zones, or during any period of adverse atmospheric or weather conditions. Notwithstanding the foregoing, the maximum speed of a motor vehicle on a non-tolled frontage road of the 183A Turnpike is limited to 60 miles per hour.
- (b) The maximum speed of a motor vehicle on the main toll lanes of the 290 Toll is limited to 75 miles per hour except within construction, transitional, or reduced speed zones, or during any period of adverse atmospheric or weather conditions. Notwithstanding the foregoing, a lesser transition maximum speed limit for a motor vehicle that is entering or exiting a main toll lane of the 290 Toll is established as identified on the strip map attached as Appendix C to the September 8, 2014, Speed Zone Study, on file in the Mobility Authority offices.

301.18301.16 Parking

- (a) Parking or stopping of vehicles on any traffic lane, deceleration lane, acceleration lane, or on any bridge is prohibited. Parking or stopping of vehicles is permitted only on the shoulders to the right of the traffic lane. All wheels and projecting parts of the vehicle or load shall be completely clear of the traffic lane.
- (b) During the period beginning 30 minutes after sunset and ending 30 minutes before sunrise or at any other time when insufficient light or unfavorable atmospheric or weather conditions require, any parked vehicle shall display illuminated parking and tail lights, or lighted flares to indicate its location.
- (c) Unnecessary parking or parking of vehicles for extended periods of time (in excess of 24 hours) is prohibited, and the driver of a disabled vehicle shall arrange for its prompt removal from authority operated toll roads.

301.19301.17 Median Strip

- (a) The median strip is the area between the dual or triple traffic lanes for the purpose of separating traffic.
- (b) Crossing, driving, parking or stopping on the median strip is prohibited, except as necessary for official maintenance, operational or emergency uses.

301.20301.18 No U-Turn

Except as specifically provided for as standard Turnarounds, U-Turns at any location on authority operated toll roads are prohibited.

301.21301.19 Pedestrians

Pedestrians are not permitted on the mainlane roadways, access ramps or any interchange of authority toll roads. Solicitation of rides or "hitchhiking", panhandling, passing of handbills, displaying signs, or attempting to sell merchandise is prohibited on authority operated toll roads. Loitering in or about Toll Plazas or upon any Turnpike property is prohibited.

301.22301.20 Prohibited Modes of Transportation

- (a) No person shall operate any of the following on any roadway or access ramp operated by the authority:
- (1) Animal drawn vehicles.
- (2) Animals led, ridden, or driven.
- (3) Vehicles loaded with animals or poultry not properly confined.
- (4) Vehicles with flat pneumatic tires.
- (5) Vehicles in the charge of intoxicated or otherwise incapacitated operators.
- (6) Vehicles with improperly secured loads which may shift or litter the highway.
- (7) Vehicles with metal tires or which have solid tires worn to metal.
- (8) Rollers, graders, power shovels, or other construction equipment, either self- propelled or in tow of another vehicle, unless such equipment is either:
 - (A) truck mounted, and such truck can be operated at a minimum speed of 45 miles per hour while traveling on the mainlane roadways of authority operated toll roads, weather and road conditions permitting, or
 - (B) owned or controlled by the authority or by any contractor in connection with the performance of work authorized by the authority.
- (9) Vehicles exceeding the maximum weights allowed on State highways under the motor vehicles laws of the State of Texas in effect from time to time.
- (10) Vehicles including any load thereon exceeding the following maximum dimensions are prohibited:

(10)(11)

Height	13 feet 6 inches
Width	8 feet 6 inches
Length	The maximum allowable lengths permitted on Interstate highways and other controlled access roadways in Texas pursuant to the motor vehicle laws of the State of Texas, as in effect from time to time, without an over-length permit.

(11)(12) disabled vehicles in tow by tow-rope or chain.

- (b) No person shall operate any of the following on the mainlane roadways or access ramps of authority operated toll roads:
- (1) Bicycles or tricycles, with or without motors, and motor driven cycles, including motor scooters, and
- (2) Farm implements.

301.0211 Vehicles Prohibited in an Express Lane

- (a) No person shall operate a vehicle with more than two axles on an authority facility designated as a tolled express lane that has variable rate tolls.
- (b) No person shall operate a vehicle weighing more than one ton on an authority facility designated as a tolled express lane that has variable rate tolls.
- (c) No person shall operate a vehicle that is towing a trailer on an authority facility designated as a tolled express lane that has variable rate tolls.
- (de) This section does not apply to any vehicle that is exempt from paying a toll to use an authority toll facility under state law-and Section 301.044.

301.22 Evasion of Fare

Entering or leaving authority operated toll roads or any part of its right of way except through the regular Toll Plaza lanes, or committing any act with intent to defraud or evade payment of fare is prohibited.

301.23 Trees, Shrubs and Plants

Culling, mutilating or removing trees, shrubs, or plants located within authority operated toll roads right-of-way is prohibited.



Award a contract for Professional Engineering Design services for the 183A Phase III Project

Strategic Plan Relevance: Regional Mobility

Department: Engineering

Contact: Justin Word, P.E., Director of Engineering

Associated Costs: TBD

Funding Source: Project Funds

Action Requested: Consider and act on draft resolution

Summary:

The Board authorized staff to proceed with procurement efforts for final design services at the May 2018 Board meeting. A procurement timeline is provided below:

November 8, 2017 Board Authorized Procurement

May 30, 2018 Board Authorized Staff to Further Proceed with

Development

July 25, 2018 Issued Request for Qualifications August 17, 2018 Qualification Statements Due

An overview of the process, scoring, and recommendation will be presented at the Board meeting. Staff requests Board consideration and approval of a resolution that awards a contract and authorizes staff to negotiate a contract with the recommended firm. No funds will be committed until the contract is approved by the Board and a contract is executed.

Backup Provided: Draft Resolution

GENERAL MEETING OF THE BOARD OF DIRECTORS OF THE CENTRAL TEXAS REGIONAL MOBILITY AUTHORITY

RESOLUTION NO. 18-0XX

AWARDING A CONTRACT FOR PROFESSIONAL ENGINEERING DESIGN SERVICESFOR THE 183A PHASE III PROJECT

WHEREAS, by Resolution No. 17-060, dated November 8, 2017, the Board of Directors authorized the Executive Director to initiate and implement a procurement process for professional engineering design services for the 183A Phase III Project in accordance with Mobility Authority Procurement Policies; and

WHEREAS, the Mobility Authority received four responses to the request for qualifications issued on July 25, 2018, and those responses were reviewed and evaluated by a selection committee in accordance with the request for qualifications and the Mobility Authority's Procurement Policies; and

WHEREAS, after review and analysis of the procommittee has made its recommendations to the recommends to the Board, that the Board seleprofessional engineering design services with	Executive Director, and the Executive Director ect and authorize negotiation of a contract for		
NOW, THEREFORE, BE IT RESOLVED that the Board of Directors hereby awards a contract to provide professional engineering design services for the 183A Phase III Project; and			
BE IT FURTHER RESOLVED that the Exerprofessional services contract withservices and to present that proposed contract to	for professional engineering design		
Adopted by the Board of Directors of the Central day of October 2018.	Texas Regional Mobility Authority on the 31st		
Submitted and reviewed by:	Approved:		
Geoffrey Petrov, General Counsel	Ray A. Wilkerson Chairman, Board of Directors		



Quarterly update on transportation projects under construction

Strategic Plan Relevance: Regional Mobility

Department: Engineering

Contact: Justin Word, P.E., Director of Engineering

Associated Costs: N/A

Funding Source: N/A

Action Requested: Briefing and Board Discussion Only

Summary:

Quarterly update on the following transportation projects:

- A. MoPac Improvement Project.
- B. 183 South Project.
- C. SH 45 SW Project.

Backup Provided: Presentation



Qualified Veterans Discount Program Update

Strategic Plan Relevance: Regional Mobility

Department: Operations

Contact: Tracie Brown, Director of Operations

Associated Costs: ~ \$1M (1.4%) revenue loss in CY 2018

Funding Source: Operations Budget

Action Requested: Update on steps taken to implement the Mobility

Authority's veterans discount program

Summary:

At its July 25, 2018 meeting, the Mobility Authority's Board of Directors approved a discount program for qualified veterans. The CTRMA Veterans Discount Program provides toll-free travel to recipients of the Congressional Medal of Honor, Legion of Valor, Purple Heart and disabled veterans and meet the requirements for a disabled veteran license plate. The program provides one toll discount per veteran and requires participating veterans to register using the Mobility Authority's online portal and resolve all outstanding tolls before acceptance into the program.

The Mobility Authority's veteran discount program will launch on November 1st. Today's presentation provides an overview of the program details, including the registration process as well as the outreach steps that have been taken to date.

Backup Provided: CTRMA Qualified Veterans Discount Program Fact Sheet

Frequently Asked Questions

Presentation



QUALIFIED VETERAN DISCOUNT PROGRAM

LAUNCHES NOVEMBER 1, 2018



Through the Mobility Authority's new Qualified Veteran Discount Program, qualified veterans receive toll-free passage on several Mobility Authority-operated roads. Program participation is limited to one (1) qualifying vehicle per veteran.

ELIGIBILITY

To be eligible to participate in the Qualified Veteran Discount Program, the Mobility Authority requires that the vehicle be compliant with the following at the time of the transaction:



Registered with the State of Texas, Texas Department of Motor Vehicles;



Issued a qualifying specialty plate* and have it properly displayed;



Associated to an electronic toll tag account; and



Have no outstanding Mobility Authority toll violations

REGISTER TODAY

Register online at www.MobilityAuthority.com/veterans

Eligible veterans must register with the Mobility Authority to have toll charges waived on applicable toll roads. Once registered, toll equipment will identify your specialty license plate and electronic tag.

Tolls incurred before the program's implementation (November 1, 2018) must be fully resolved prior to participation in the discount program. If you need help registering or have any questions you may also call (512) 450-6317 or email veterans@ctrma.org.

The Mobility Authority's Qualified Veteran Discount Program applies to the following toll roads:

183A Toll Road 290 ⊕ TOLL

290 Toll Road **71 ⊘** TOLL

71 Toll Lane **45 ⊕ TOLL**

45 Toll Road (future)

Tolls from the MoPac Express Lane, located in Central Austin, will not be waived under this program, as the variable toll pricing model is key to congestion management, and operation of the lane would otherwise break down.

The Board Members and staff of the Central Texas Regional Mobility Authority honor and appreciate the service of the men and woman of our military forces, past and present.

^{*}Qualifying Texas license plates are disabled veterans and recipients of the Purple Heart, Legion of Valor, and Medal of Honor awards.



CTRMA Qualified Veteran Discount Program Frequently Asked Questions

What is the Mobility Authority's veteran toll discount program?

CTRMA's veteran toll discount program waives tolls on several CTRMA toll roads for eligible veterans, who must be in a vehicle registered with the State of Texas and displaying a qualified specialty license plate.

Qualifying Texas license plates are disabled veterans and recipients of the Purple Heart, Legion of Valor and Medal of Honor awards.

Am I eligible for CTRMA's Veteran Toll Discount Program?

To be eligible to participate in the Veteran Toll Discount Program, the Central Texas Regional Mobility Authority requires that at the time of the transaction, the vehicle be compliant with the following:

- Registered with the State of Texas, Texas Department of Motor Vehicles as the primary vehicle;
- Issued a qualifying* specialty plate and have it properly displayed;
- Associated to an electronic toll tag account; and
- Have no outstanding CTRMA toll violations.

*Qualifying Texas license plates are disabled veterans and recipients of the Purple Heart, Legion of Valor and Medal of Honor awards.

Program participation is limited to one (1) vehicle per veteran. Tolls incurred before the program's implementation must be fully resolved prior to participation in the discount program.

As a reminder, our customer service representatives can help by offering a settlement amount or payment plan if needed. Please call MSB at 888-811-4565 to discuss further.

I have a qualifying vehicle per CTRMA's program requirements. How do I participate in the veteran toll discount program?

Eligible veterans displaying a qualifying specialty license plate issued by the State of Texas must register with CTRMA to have toll charges waived on applicable toll roads.

To register, customers must use CTRMA's <u>online portal</u>. If you need help registering or have any questions you may also call (512) 450-6317 or email veterans@ctrma.org. You will receive an e-mail within 10 days, confirming program enrollment. <u>Registration is NOT complete until this e-mail is sent. Customers are responsible for tolls incurred prior to receiving a confirmation e-mail.</u>

Program participation is limited to one (1) vehicle per veteran and tolls incurred before the program's implementation must be fully resolved prior to participation in the discount program. It is the customer's responsibility to notify CTRMA of any changes to their license plate or tag number. Failure to do so may result in charges to the customer's toll tag account.

Which toll roads are included in CTRMA's veteran toll discount program?

The Mobility Authority's Veteran toll discount program applies to:

- 183A Toll
- 290 Toll (Manor Expressway)
- SH 71 Toll
- SH 45 SW (future)
- 183S (future)

Which toll roads are not included in CTRMA's veteran toll discount program?

The MoPac Express Lanes, located in Central Austin, are NOT included in The Mobility Authority's veteran discount program.

What about other toll roads in Texas?

For information about other toll roads in Texas and if they offer a similar program for veterans please visit the following websites:

- Austin: Texas Department of Transportation
- Brownsville: Cameron County Regional Mobility Authority
- Dallas Ft Worth: North Texas Tollway Authority
- Houston area: Harris County Toll Road Authority and Fort Bend County Toll Road Authority
- Tyler area: North East Texas Regional Mobility Authority

Do I need an electronic tag to be eligible for the veteran toll discount program?

Yes. An electronic toll tag is required to obtain a discount on CTRMA's toll facilities. Electronic tags allow us to promote accuracy and efficiency within our program. <u>Failure to provide a valid tag number may result in being billed.</u>

Which tags are accepted?

We understand the needs of every customer can be different so we accept several different tags for registration. We encourage customers to visit their websites to find the right fit: <u>Toll Tag</u>, <u>EZ Tag</u>, <u>TxTag</u>, <u>Pike Pass</u>, <u>BancPass</u> and K Tag.

Are there certain toll lanes I must use?

No. Eligible vehicles included in the Veteran Discount Program may use any toll facility except Express Lane facilities which are expressly precluded. Toll equipment will identify your specialty license plate.

When will CTRMA's veteran toll discount program go into effect?

CTRMA's veteran discount program will go into effect on November 1, 2018.

If I used a CTRMA toll road prior to November 1, 2018, do I have to pay those tolls?

Yes. All charges related to travel on CTRMA toll roads before the effective date of the veteran toll waiver program must be paid in full to participate in the Veteran Toll Discount Program.

What if I'm a veteran but do not have a qualifying veteran's license plate or an electronic toll tag?

Tolls will only be waived for vehicles associated with a qualifying specialty Texas license plate and electronic toll tag at the time of the transaction.

However, Veterans and other beneficiaries may be eligible to have toll charges reimbursed by the U.S. Department of Veteran's Affairs when they use a toll road to travel for care at a Veteran's Administration medical facility. The Beneficiary Travel Benefits program is established and administered by the Veterans Administration. Click here for details on eligibility and the VA's procedures for reimbursement of toll charges available from the Veterans Administration.

What are the requirements to qualify for a disabled veteran license plate? Am I eligible?

Veterans can apply for the specialty license plate if they are certified by the Veterans Administration to have a 50 percent service-related disability, or 40 percent due to amputation of a lower extremity. Details about how to apply or to find out if you are eligible for one of the qualifying specialty license plates, please visit the Texas Department of Motor Vehicles website (www.txdmv.gov). Any problems or discrepancies with vehicle registrations or with specialty license plates must be resolved between the vehicle owner and the Texas Department of Motor Vehicles.

What if I have multiple cars? What about my spouse's car?

CTRMA's veteran discount program is limited to one vehicle per qualified veteran. Eligibility in the veteran toll discount program is limited to vehicles which are registered with the State of Texas and displaying a qualifying specialty license plate, per Texas Transportation Code §372.053, that is associated with an electronic toll tag account.

What if I am an eligible veteran with a qualifying specialized plate pulling a trailer?

If you are enrolled in CTRMA's Veteran Discount Program and received a statement because you were pulling a trailer, you can initiate a dispute by calling our Customer Contact Center (please be prepared to provide an email address) or e-mailing your license plate and invoice number to veterans@ctrma.org. You'll receive an email with more information once enrollment is confirmed.

Why is CTRMA waiving toll charges for select veterans?

The Board Members and staff of the Central Texas Regional Mobility Authority honor and appreciate the service of the men and woman of our military forces, past and present. State law allows a Texas toll road entity to offer discounted or free tolls to Congressional Medal of Honor, Legion of Valor and Purple Heart recipients as well as disabled veterans who qualify and meet the requirements for specialty license plates. Effective November 1st, 2018 the Mobility Authority will offer discounted tolls to these valued service members.



Executive Director Board Report

Strategic Plan Relevance: Regional Mobility

Department: Executive

Contact: Mike Heiligenstein, Executive Director

Associated Costs: N/A

Funding Source: N/A

Action Requested: Briefing and Board Discussion Only

Executive Director Board Report:

- A. ITS Master Plan and Wrong-Way Driving Detection Pilot Program.
- B. New employee introduction.
- C. Project breakout of Tolled and Non-Tolled fact sheet.

Backup Provided: None



Executive Session

Executive Session:

Discuss legal issues related to claims by or against the Mobility Authority; pending or contemplated litigation and any related settlement offers; or other matters as authorized by §551.071 (Consultation with Attorney).



Executive Session

Executive Session:

Discuss legal issues relating to procurement and financing of Mobility Authority transportation projects, as authorized by §551.071 (Consultation with Attorney).



Executive Session

Executive Session:

Discuss personnel matters as authorized by §551.074 (Personnel Matters).